



Jobs with Purpose Needs Assessment Update

February 8, 2022









Goals and Application



Better understand the current situation



Roadmap for GCS, GMA, cities, and partner organizations



Generate sustained interest and investment in the topic



Ensure local governments have a sustainable and highquality workforce



Jobs with Purpose Needs Assessment Takeaways



Needs Assessment Report

Municipal Workforce Survey Data Report

January 2022









Survey Overview

- Survey sent to 528 HR points of contact for Georgia municipalities on August 17 and two follow-up reminders
- 200 municipalities returned a survey for a response rate of 38%.
- Survey responses included 15,000 total employees (full-time, part-time, and seasonal)
- Response rate by GMA district varied from 28%to 61%



Top Takeaways from the Needs Assessment Phase (1/2)

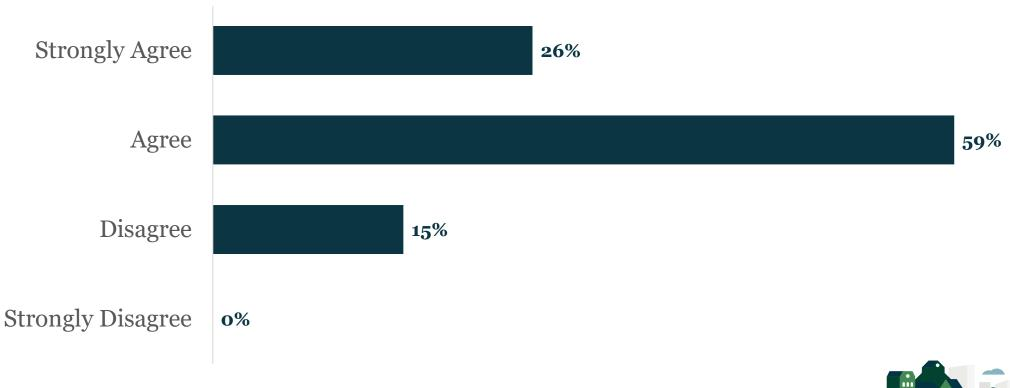
1. Georgia cities face challenges attracting applicants

- 2. The level of difficult for attracting and retaining employees varies significantly by function and size
- 3. Half of Georgia municipalities have a skill shortage or anticipate one in the next 12-24 months
- 4. Traditional recruitment strategies reign supreme in municipal government
- 5. Common reasons for leaving include career changes, compensation, opportunity with other public sector employer, retirement, and opportunity with a private sector employer.



Over 85% of responding municipalities reported that it is difficult to attract applicants with the skills their municipal government needs

It is difficult to attract applicants with the skills our municipal government needs





Top Takeaways from the Needs Assessment Phase (1/2)

- 1. Georgia cities face challenges attracting applicants
- 2. The level of difficult for attracting and retaining employees varies significantly by function and size
- 3. Half of Georgia municipalities have a skill shortage or anticipate one in the next 12-24 months
- 4. Traditional recruitment strategies reign supreme in municipal government
- 5. Common reasons for leaving include career changes, compensation, opportunity with other public sector employer, retirement, and opportunity with a private sector employer.



Easiest Functions to Fill

Occupation	% Not Challenging	# of Total Respondents
Human Resources	74%	86
Administration	64%	113
Animal Control	63%	27
Finance	62%	98
Telecomm (internet, cable, phone)	62%	26

<u>Hardest</u> Functions to Fill

Occupation	% Very Challenging	# of Total Respondents
Electricity	42%	24
Police	38%	121
Sanitation/ Landfill	30%	60
Water/ Wastewater	28%	112
Natural Gas	21%	29

Note: Not all municipalities offer all functions. For example, only 24 of responding cities reported offering electricity.



Top 5 Most Challenging Functions to Fill by Municipality Size

	Large	Medium	Small
1	Police	Electricity	Electricity
2	Electricity	Police	Animal Control
3	Finance	Sanitation/Landfill	Transportation Planning
4	Sanitation/Landfill	Water/Wastewater	Natural Gas
5	Water/Wastewater	Natural Gas	Sanitation/Landfill





Top Takeaways from the Needs Assessment Phase (1/2)

- 1. Georgia cities face challenges attracting applicants
- 2. The level of difficult for attracting and retaining employees varies significantly by function and size
- 3. Half of Georgia municipalities have a skill shortage or anticipate one in the next 12-24 months
- 4. Traditional recruitment strategies reign supreme in municipal government
- 5. Common reasons for leaving include career changes, compensation, opportunity with other public sector employer, retirement, and opportunity with a private sector employer.



Of the following statements, which best describes the overall availability of skills of new hires in your municipal government?

I don't know

7%

We have the skills needed for today and for the next 12 to 24 months

43%

We have the skills needed for today, but may not have the skills needed for the next 12 to 24 months

35%

We don't have the skills needed for today

14%



Top Takeaways from the Needs Assessment Phase (1/2)

- 1. Georgia cities face challenges attracting applicants
- 2. The level of difficult for attracting and retaining employees varies significantly by function and size
- 3. Half of Georgia municipalities have a skill shortage or anticipate one in the next 12-24 months
- 4. Traditional recruitment strategies reign supreme in municipal government
- 5. Common reasons for leaving include career changes, compensation, opportunity with other public sector employer, retirement, and opportunity with a private sector employer.



Top 3 most common strategies





31% of cities reported not using any common recruitment strategies.



Top 3 least common strategies



Building a communications campaign around public service (11%)





K-12 outreach/ civics curriculum (5%)



Top Takeaways from the Needs Assessment Phase (1/2)

- 1. Georgia cities face challenges attracting applicants
- 2. The level of difficult for attracting and retaining employees varies significantly by function and size
- 3. Half of Georgia municipalities have a skill shortage or anticipate one in the next 12-24 months
- 4. Traditional recruitment strategies reign supreme in municipal government
- 5. Common reasons for leaving include career changes, compensation, opportunity with other public sector employer, retirement, and opportunity with a private sector employer.



Top reasons for leaving municipal government



Career change (25%)



Compensation (24%)



Opportunity
with
another
public
employer



Retirement (21%)



Opportunity with a private employer (19%)

34% of respondents did not conduct exit interviews

(21%)



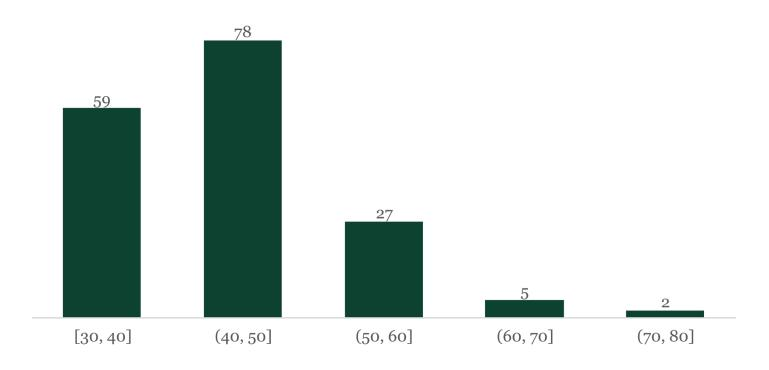
Top Takeaways from the Needs Assessment Phase (2/2)

- 6. Municipal workers are slightly older than the Georgia average, but have a much lower turnover rate
- 7. Pay is a top challenge. Other benefits are very competitive
- 8. Few municipalities employ flexible work options
- 9. Most municipalities do not have succession plans or workforce plans in place



Workers in municipal government are slightly older than the US average

What is your average employee age?



Georgia Municipal Government Average Age: **45.2**

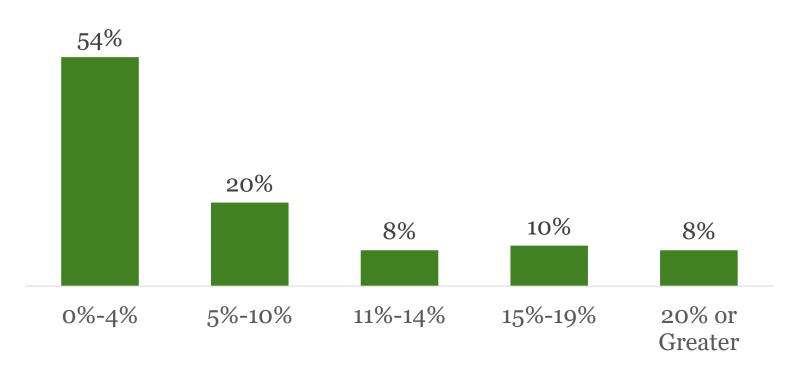
US Workforce Average Age*: **42.8**

*US Bureau of Labor Statistics, Employment Projections



Turnover rates in municipal government are lower than the economy as a whole

What was your employee turnover rate in 2020?



Estimated* Georgia Municipal Government 2020 Turnover Rate: 7.3%

*Estimated using a midpoint method

Estimated US Economy Turnover Rate**: 57.3%

**US Bureau of Labor Statistics, JOLTS

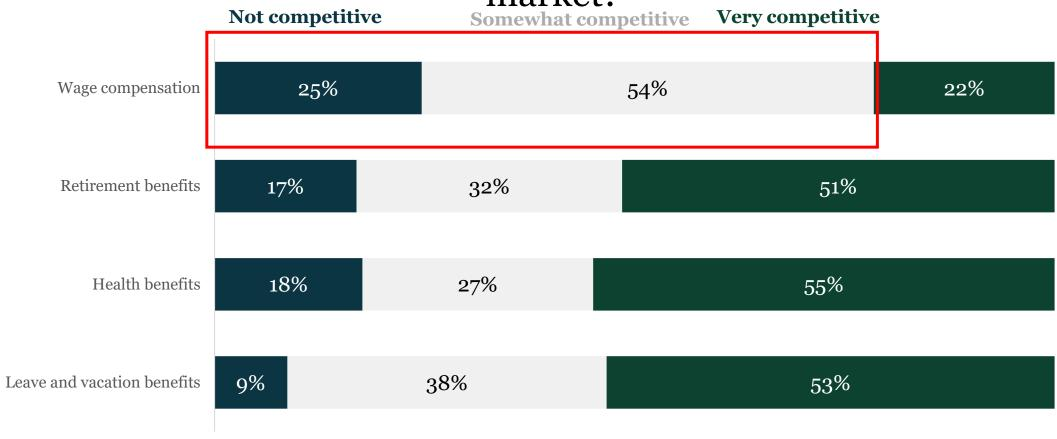


Top Takeaways from the Needs Assessment Phase (2/2)

- 6. Municipal workers are slightly older than the Georgia average, but have a much lower turnover rate
- 7. Pay is a top challenge. Other benefits are very competitive
- 8. Few municipalities employ flexible work options
- 9. Most municipalities do not have succession plans or workforce plans in place



To what extent do you believe the total rewards you offer your employees are competitive with the labor market?





Top Takeaways from the Needs Assessment Phase (2/2)

- 6. Municipal workers are slightly older than the Georgia average, but have a much lower turnover rate
- 7. Pay is a top challenge. Other benefits are very competitive
- 8. Few municipalities employ flexible work options
- 9. Most municipalities do not have succession plans or workforce plans in place



What flexible work practices does your organization offer?



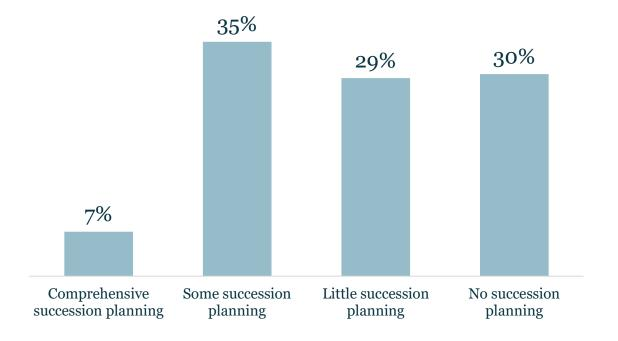


Top Takeaways from the Needs Assessment Phase (2/2)

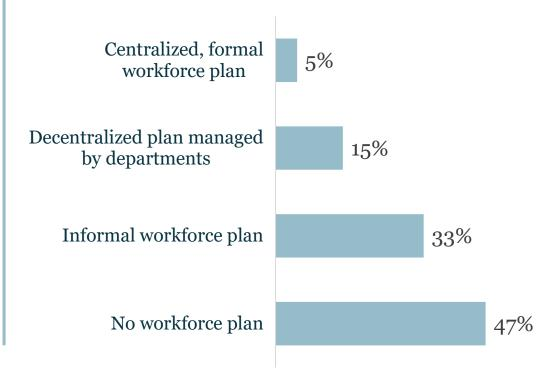
- 6. Municipal workers are slightly older than the Georgia average, but have a much lower turnover rate
- 7. Pay is a top challenge. Other benefits are very competitive
- 8. Few municipalities employ flexible work options
- 9. Most municipalities do not have succession plans or workforce plans in place



Which of the following best describes your municipal government's <u>succession planning process?</u>



What type of workforce plan, if any, does your municipal government have?





Jobs with Purpose Scope of Work

Phase 1: Needs Assessment

June-December 2021

- Survey of municipal government HR professionals
- Interviews and listening sessions with city leaders
- Review of prior research and national data
- Develop the municipal workforce needs assessment report

Phase 2: Strategy Development

January-June 2022

- Facilitate municipal workforce steering committee meetings
- Identify best practices and resources for potential adoption by GCS, GMA, and partner organization
- Conceptualize and write the GCS/GMA Municipal Workforce Strategy



Thank You!

Greg Wilson

Carl Vinson Institute of Government, University of Georgia gjwilson@uga.edu | (706) 542-6271

