

This document presents a concise profile of Adrian based on the following three topic areas:

Demographic and Social Data

- Population
- Race and Ethnicity
- Age
- Household Type
- Citizenship
- Educational Attainment

Economic Data

- Labor Force Participation and Employment
- Industry
- Household Income
- Poverty
- Broadband Internet
- Health Insurance

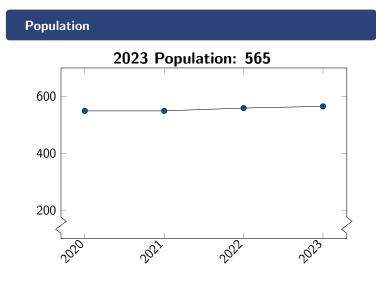
Housing Data

- Occupancy
- Tenure and Mortgage Status
- Median Housing Costs
- Housing Cost-Burdened Households
- Vehicles Available
- Year Structure Built

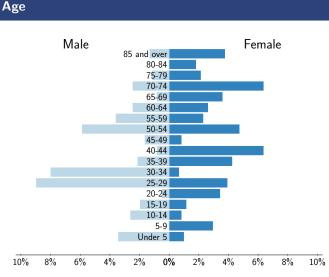
All data in this profile reflect municipal boundaries as of January 1, 2022. Population totals are from the Census Bureau's City Population Estimates program, 2023 vintage; all other data come the from the Census Bureau's 2022 American Community Survey 5-year estimates. Please note that percents may not sum to 100% due to rounding.

Questions? Please contact Claire Chan, GMA Research Analyst, at cchan@gacities.com.

Adrian: Demographic and Social



Source: U.S. Census Bureau, City Population Estimates, 2023 vintage

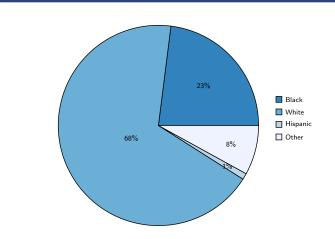


Source: American Community Survey, 2022 5-year estimates, table B01001

Citizenship

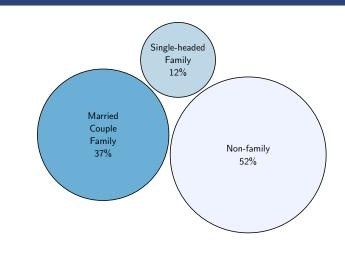
Native Born 100%	

Race and Ethnicity



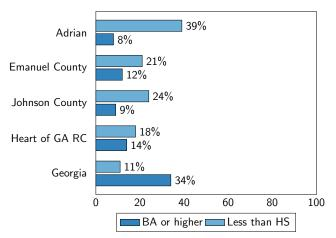
Source: American Community Survey, 2022 5-year estimates, table B03002

Household Type



Source: American Community Survey, 2022 5-year estimates, table B11001

Educational Attainment

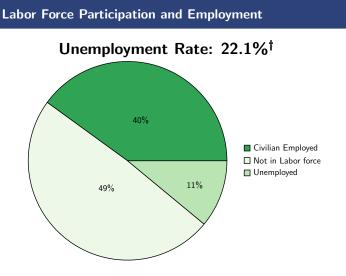


Source: American Community Survey, 2022 5-year estimates, table B05002

Source: American Community Survey, 2022 5-year estimates, table B15002



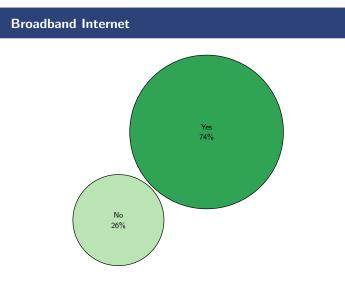
Adrian: Economic



Source: American Community Survey, 2022 5-year estimates, table B23001 $^\dagger Note$: Unemployment rate is based upon the civilian labor force.

Household Income \$45,795 Adrian \$48,689 \$47,905 **Emanuel County** \$62,820 \$47,796 Johnson County \$59,256 \$47,821 Heart of GA RC \$66,103 \$71,355 Georgia \$99,345 0 50,000 100,000 150,000 200,000 250,000 🗖 Mean 📩 Median

Source: American Community Survey, 2022 5-year estimates, tables B19013 and B19025



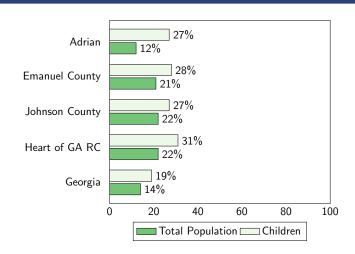
Source: American Community Survey, 2022 5-year estimates, table B28002

Industry

	0%	
Agriculture, forestry, fishing and hunting, and mining		
Construction		
Manufacturing	16%	
Wholesale Trade	0%	
Retail Trade	12%	
Transportation and warehousing, and utilities		
Information	0%	
Finance and insurance, real estate, rental, leasing		
Professional, scientific, mgt, administrative, waste mgt		
Educational services, and health care and social assistance	11%	
Arts, entertainment, recreation, accommodation, food		
service		
Other services, except public administration		
Public administration		

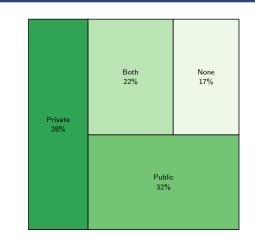
Source: American Community Survey, 2022 5-year estimates, table C24030

Poverty



Source: American Community Survey, 2022 5-year estimates, table B17010

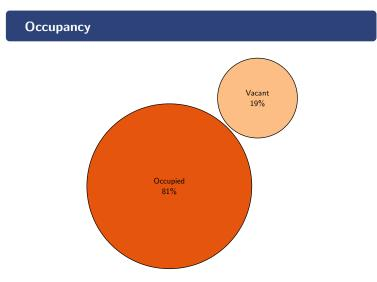
Health Insurance



Source: American Community Survey, 2022 5-year estimates, table B18135



Adrian: Housing



Source: American Community Survey, 2022 5-year estimates, table B25002

Adrian

Emanuel County

Johnson County

Heart of GA RC

Georgia

Vehicles Available

0

\$558

\$547 \$590

\$554 \$698

\$577

500

\$658 \$724 Source: American Community Survey, 2022 5-year estimates, tables B25009 and B25081

Owner

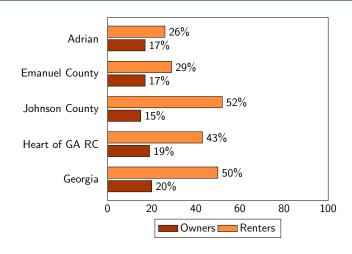
without Mortgage 22%

Owner with Mortgage 23%

Housing Cost-Burdened Households

Renter 55%

Tenure and Mortgage Status



Source: American Community Survey, 2022 5-year estimates, tables B25088 and B25064

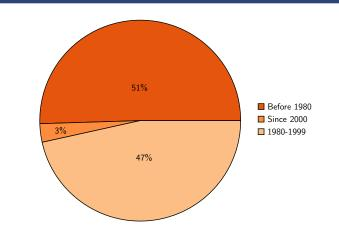
1,000

3+ None 12% 3% 1 vehicle 55% 2 vehicles 30%

Source: American Community Survey, 2022 5-year estimates, table B25044

Source: American Community Survey, 2022 5-year estimates, tables B25091 and B25070

Year Structure Built



Source: American Community Survey, 2022 5-year estimates, table B25034



Median Housing Costs

\$1,221

\$1,207

Owners 🚃 Renters

1,500

2,000

2,500