

Alto: 2024 GMA Member City Data Profile

This document presents a concise profile of Alto based on the following three topic areas:

### Demographic and Social Data

- Population
- Race and Ethnicity
- Age
- Household Type
- Citizenship
- Educational Attainment

### Economic Data

- Labor Force Participation and Employment
- Industry
- Household Income
- Poverty
- Broadband Internet
- Health Insurance

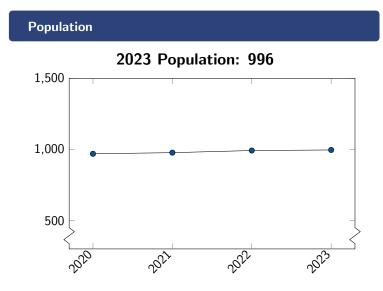
### Housing Data

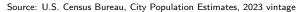
- Occupancy
- Tenure and Mortgage Status
- Median Housing Costs
- Housing Cost-Burdened Households
- Vehicles Available
- Year Structure Built

All data in this profile reflect municipal boundaries as of January 1, 2022. Population totals are from the Census Bureau's City Population Estimates program, 2023 vintage; all other data come the from the Census Bureau's 2022 American Community Survey 5-year estimates. Please note that percents may not sum to 100% due to rounding.

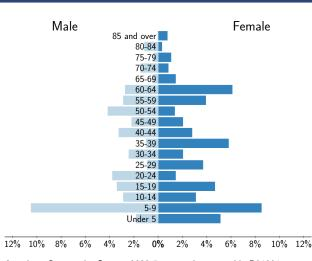
Questions? Please contact Claire Chan, GMA Research Analyst, at cchan@gacities.com.

# Alto: Demographic and Social



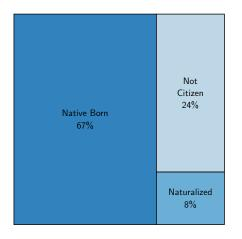


Age



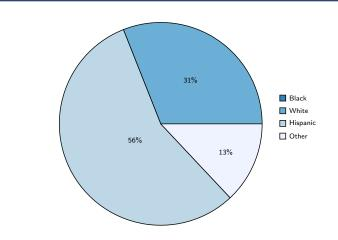
Source: American Community Survey, 2022 5-year estimates, table B01001

Citizenship



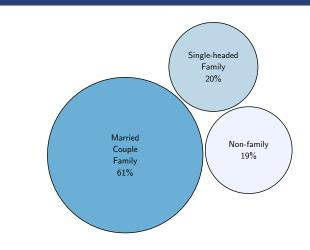
Source: American Community Survey, 2022 5-year estimates, table B05002

#### Race and Ethnicity



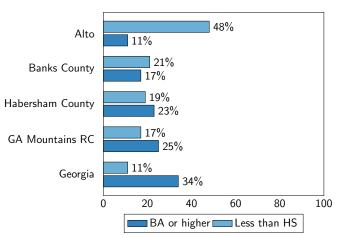
Source: American Community Survey, 2022 5-year estimates, table B03002

### Household Type



Source: American Community Survey, 2022 5-year estimates, table B11001

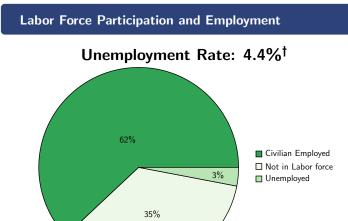
### **Educational Attainment**



Source: American Community Survey, 2022 5-year estimates, table B15002



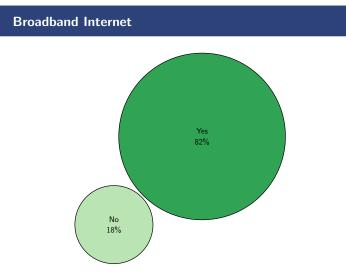
# Alto: Economic



Source: American Community Survey, 2022 5-year estimates, table B23001 <sup>†</sup>Note: Unemployment rate is based upon the civilian labor force.

#### **Household Income** \$59,375 Alto \$68,656 \$69,096 Banks County \$78,399 \$61,292 Habersham County \$81,009 \$67,264 GA Mountains RC \$90,020 \$71,355 Georgia \$99,345 0 50,000 100,000 150,000 200,000 250,000 🗖 Mean 📩 Median

Source: American Community Survey, 2022 5-year estimates, tables B19013 and B19025

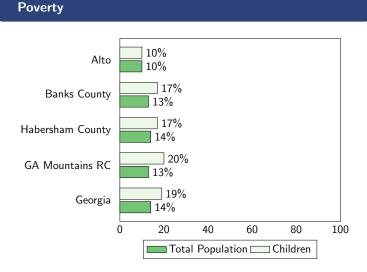


Source: American Community Survey, 2022 5-year estimates, table B28002

Industry

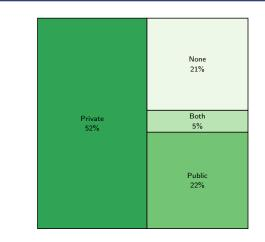
Agriculture, forestry, fishing and hunting, and mining	2%
Construction	10%
Manufacturing	50%
Wholesale Trade	1%
Retail Trade	5%
Transportation and warehousing, and utilities	3%
Information	5%
Finance and insurance, real estate, rental, leasing	1%
Professional, scientific, mgt, administrative, waste mgt	3%
Educational services, and health care and social assistance	12%
Arts, entertainment, recreation, accommodation, food	3%
service	
Other services, except public administration	4%
Public administration	0%

Source: American Community Survey, 2022 5-year estimates, table C24030



Source: American Community Survey, 2022 5-year estimates, table B17010

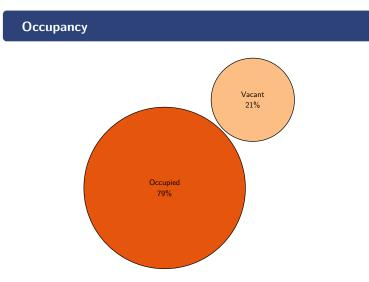
### Health Insurance



Source: American Community Survey, 2022 5-year estimates, table B18135



# **Alto: Housing**



#### Source: American Community Survey, 2022 5-year estimates, table B25002

\$946

\$588

\$776

\$882 \$861

\$872

\$948

1,000

\$1,031

\$1,221

\$1,207

Owners 🗾 Renters

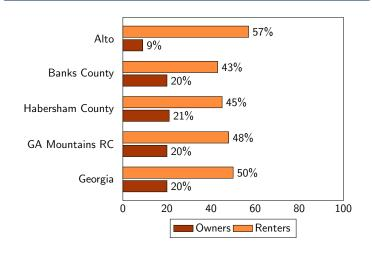
1,500

2,000

2,500

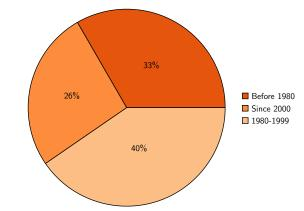
Source: American Community Survey, 2022 5-year estimates, tables B25009 and B25081

## Housing Cost-Burdened Households



Source: American Community Survey, 2022 5-year estimates, tables B25088 and B25064 Source: American Community Survey, 2022 5-year estimates, tables B25091 and B25070

### Year Structure Built

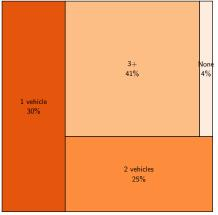


Source: American Community Survey, 2022 5-year estimates, table B25034



0

500



Source: American Community Survey, 2022 5-year estimates, table B25044

**Tenure and Mortgage Status** 



**Vehicles Available** 

Georgia

Median Housing Costs

Banks County

Habersham County

GA Mountains RC

Alto

