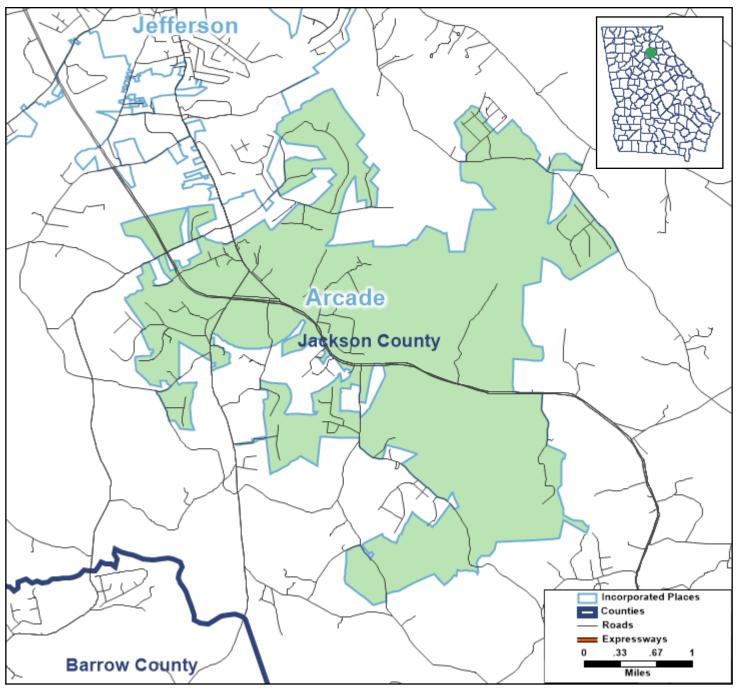
Arcade: 2024 GMA Member City Data Profile



This document presents a concise profile of Arcade based on the following three topic areas:

Demographic and Social Data

- Population
- Race and Ethnicity
- Age
- Household Type
- Citizenship
- Educational Attainment

Economic Data

- Labor Force Participation and Employment
- Industry
- Household Income
- Poverty
- Broadband Internet
- Health Insurance

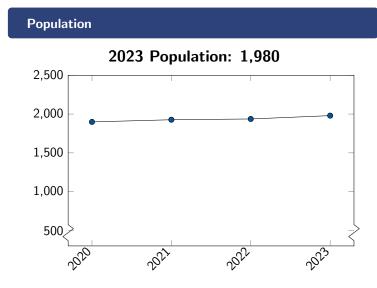
Housing Data

- Occupancy
- Tenure and Mortgage Status
- Median Housing Costs
- Housing Cost-Burdened Households
- Vehicles Available
- Year Structure Built

All data in this profile reflect municipal boundaries as of January 1, 2022. Population totals are from the Census Bureau's City Population Estimates program, 2023 vintage; all other data come the from the Census Bureau's 2022 American Community Survey 5-year estimates. Please note that percents may not sum to 100% due to rounding.

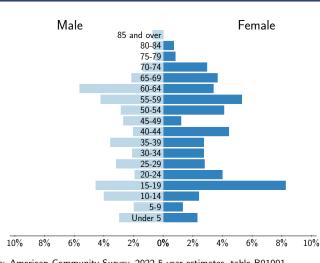
Questions? Please contact Claire Chan, GMA Research Analyst, at cchan@gacities.com.

Arcade: Demographic and Social



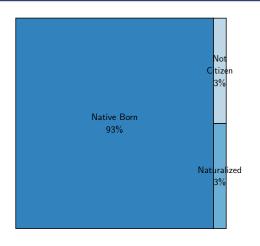


Age

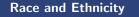


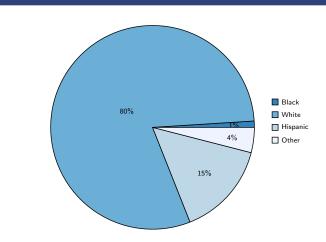
Source: American Community Survey, 2022 5-year estimates, table B01001

Citizenship



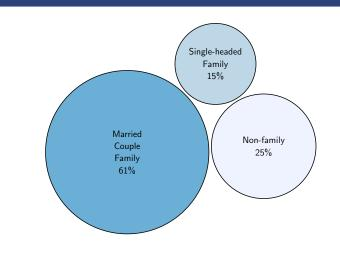
Source: American Community Survey, 2022 5-year estimates, table B05002





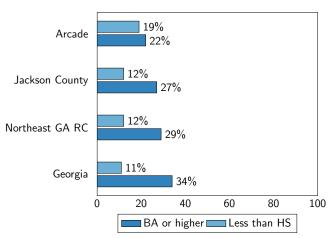
Source: American Community Survey, 2022 5-year estimates, table B03002

Household Type



Source: American Community Survey, 2022 5-year estimates, table B11001

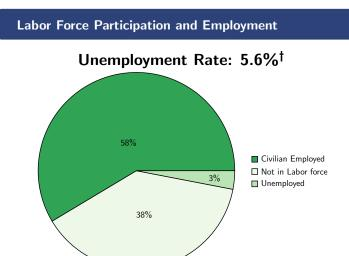
Educational Attainment



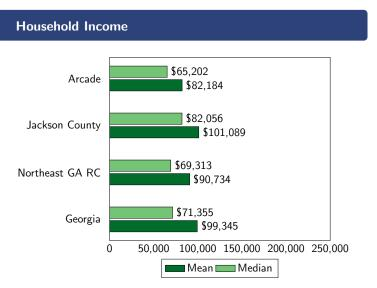
Source: American Community Survey, 2022 5-year estimates, table B15002



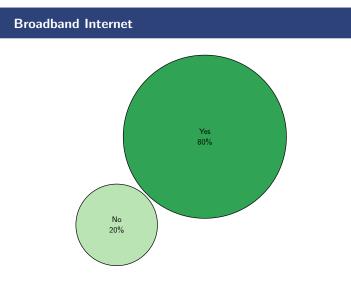
Arcade: Economic



Source: American Community Survey, 2022 5-year estimates, table B23001 † Note: Unemployment rate is based upon the civilian labor force.



Source: American Community Survey, 2022 5-year estimates, tables B19013 and B19025



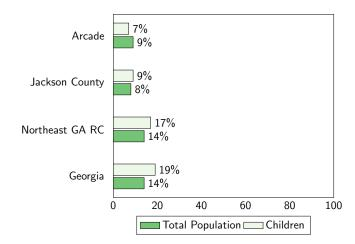
Source: American Community Survey, 2022 5-year estimates, table B28002

Industry

Agriculture, forestry, fishing and hunting, and mining	3%
Construction	14%
Manufacturing	12%
Wholesale Trade	4%
Retail Trade	20%
Transportation and warehousing, and utilities	5%
Information	3%
Finance and insurance, real estate, rental, leasing	2%
Professional, scientific, mgt, administrative, waste mgt	8%
Educational services, and health care and social assistance	15%
Arts, entertainment, recreation, accommodation, food	3%
service	
Other services, except public administration	8%
Public administration	3%

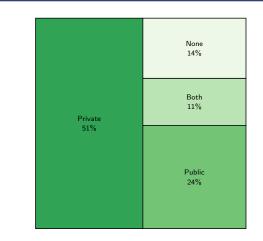
Source: American Community Survey, 2022 5-year estimates, table C24030





Source: American Community Survey, 2022 5-year estimates, table B17010

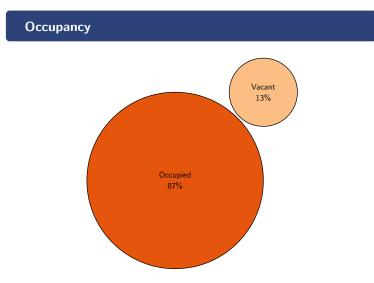
Health Insurance



Source: American Community Survey, 2022 5-year estimates, table B18135



Arcade: Housing



Source: American Community Survey, 2022 5-year estimates, table B25002

Tenure and Mortgage Status



Source: American Community Survey, 2022 5-year estimates, tables B25009 and B25081

Median Housing Costs \$809 Arcade \$955 \$1,007 Jackson County \$1,319 \$1,076 Northeast GA RC \$1,165 \$1,221 Georgia \$1,207 0 500 1,000 1,500 2,000 2,500 Renters Owners 🗖

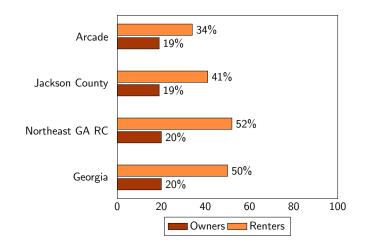
Source: American Community Survey, 2022 5-year estimates, tables B25088 and B25064

Vehicles Available

3+ Nore 41% 2% 22% 2 vehicles 34%

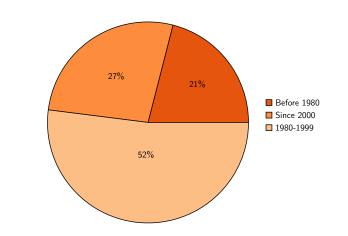
Source: American Community Survey, 2022 5-year estimates, table B25044

Housing Cost-Burdened Households



Source: American Community Survey, 2022 5-year estimates, tables B25091 and B25070

Year Structure Built



Source: American Community Survey, 2022 5-year estimates, table B25034

