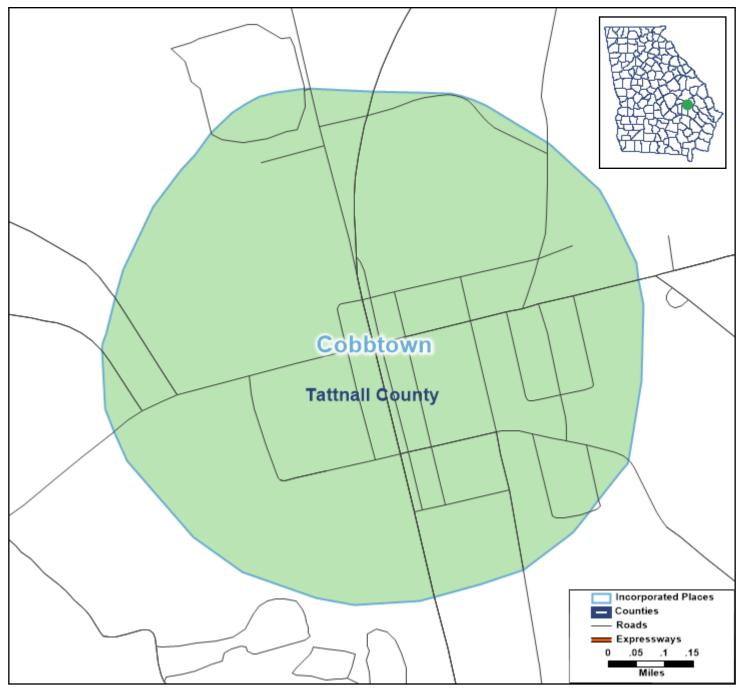
Cobbtown: 2024 GMA Member City Data Profile



This document presents a concise profile of Cobbtown based on the following three topic areas:

Demographic and Social Data

- Population
- Race and Ethnicity
- Age
- Household Type
- Citizenship
- Educational Attainment

Economic Data

- Labor Force Participation and Employment
- Industry
- Household Income
- Poverty
- Broadband Internet
- Health Insurance

Housing Data

- Occupancy
- Tenure and Mortgage Status
- Median Housing Costs
- Housing Cost-Burdened Households
- Vehicles Available
- Year Structure Built

All data in this profile reflect municipal boundaries as of January 1, 2022. Population totals are from the Census Bureau's City Population Estimates program, 2023 vintage; all other data come the from the Census Bureau's 2022 American Community Survey 5-year estimates. Please note that percents may not sum to 100% due to rounding.

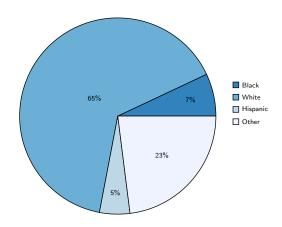
Questions? Please contact Claire Chan, GMA Research Analyst, at cchan@gacities.com.

Cobbtown: Demographic and Social

Population

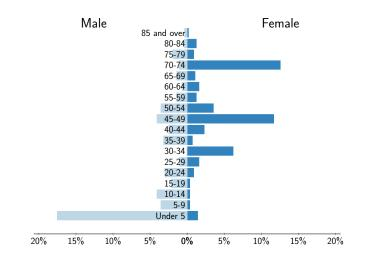
Source: U.S. Census Bureau, City Population Estimates, 2023 vintage

Race and Ethnicity



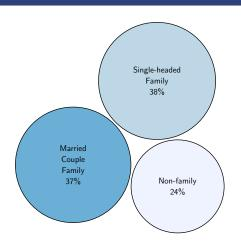
Source: American Community Survey, 2022 5-year estimates, table B03002

Age



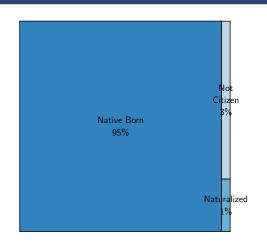
Source: American Community Survey, 2022 5-year estimates, table B01001

Household Type



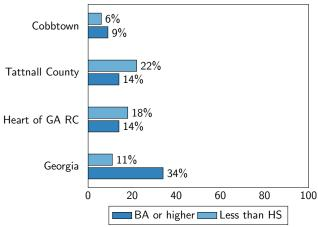
Source: American Community Survey, 2022 5-year estimates, table B11001

Citizenship



Source: American Community Survey, 2022 5-year estimates, table B05002

Educational Attainment



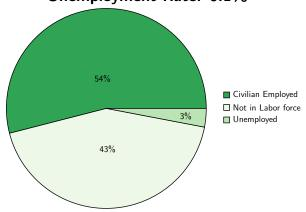
Source: American Community Survey, 2022 5-year estimates, table B15002



Cobbtown: Economic

Labor Force Participation and Employment

Unemployment Rate: 6.1%[†]



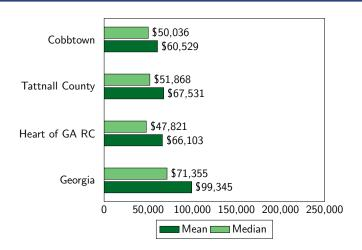
Source: American Community Survey, 2022 5-year estimates, table B23001 [†]Note: Unemployment rate is based upon the civilian labor force.

Industry

Agriculture, forestry, fishing and hunting, and mining	6%
Construction	11%
Manufacturing	3%
Wholesale Trade	0%
Retail Trade	12%
Transportation and warehousing, and utilities	25%
Information	0%
Finance and insurance, real estate, rental, leasing	3%
Professional, scientific, mgt, administrative, waste mgt	13%
Educational services, and health care and social assistance	18%
Arts, entertainment, recreation, accommodation, food	2%
service	
Other services, except public administration	3%
Public administration	4%

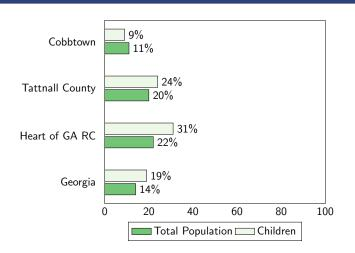
Source: American Community Survey, 2022 5-year estimates, table C24030

Household Income



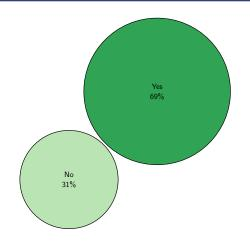
Source: American Community Survey, 2022 5-year estimates, tables B19013 and B19025

Poverty



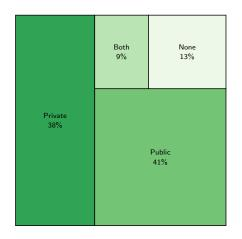
Source: American Community Survey, 2022 5-year estimates, table B17010

Broadband Internet



Source: American Community Survey, 2022 5-year estimates, table B28002

Health Insurance

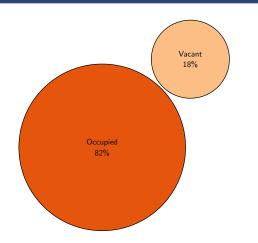


Source: American Community Survey, 2022 5-year estimates, table B18135



Cobbtown: Housing

Occupancy



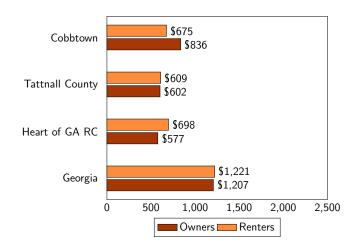
Source: American Community Survey, 2022 5-year estimates, table $\mathsf{B25002}$

Tenure and Mortgage Status



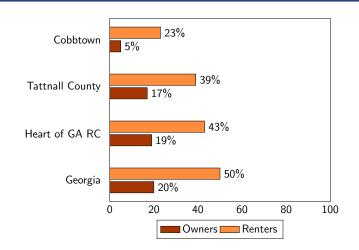
Source: American Community Survey, 2022 5-year estimates, tables B25009 and B25081

Median Housing Costs



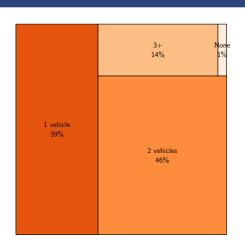
Source: American Community Survey, 2022 5-year estimates, tables B25088 and B25064

Housing Cost-Burdened Households



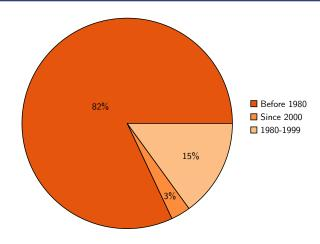
Source: American Community Survey, 2022 5-year estimates, tables B25091 and B25070

Vehicles Available



Source: American Community Survey, 2022 5-year estimates, table B25044

Year Structure Built



Source: American Community Survey, 2022 5-year estimates, table B25034

