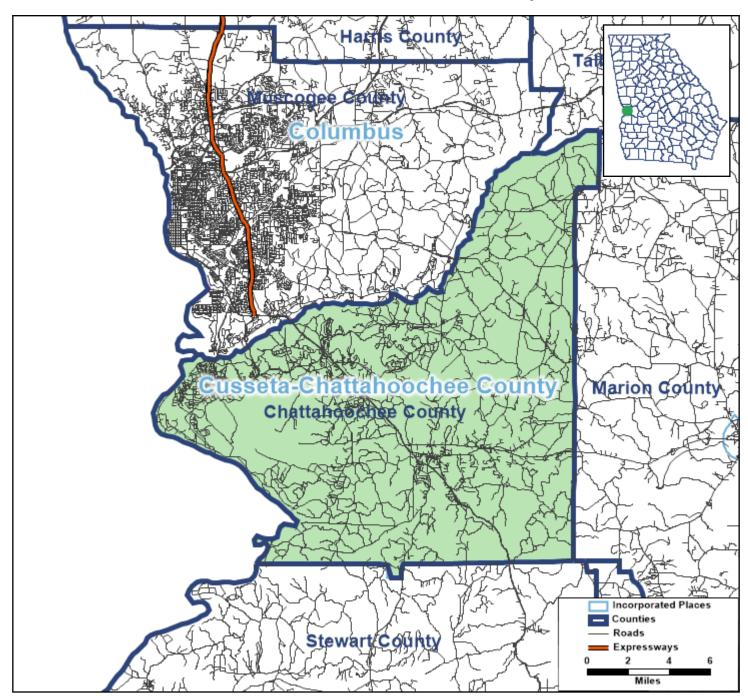
Cusseta-Chattahoochee: 2024 GMA Member City Data Profile



This document presents a concise profile of Cusseta-Chattahoochee County based on the following three topic areas:

#### Demographic and Social Data

- Population
- Race and Ethnicity
- Age
- Household Type
- Citizenship
- Educational Attainment

#### Economic Data

- Labor Force Participation and Employment
- Industry
- Household Income
- Poverty
- Broadband Internet
- Health Insurance

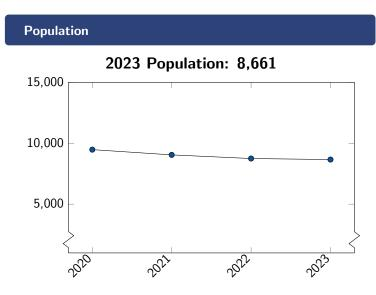
#### Housing Data

- Occupancy
- Tenure and Mortgage Status
- Median Housing Costs
- Housing Cost-Burdened Households
- Vehicles Available
- Year Structure Built

All data in this profile reflect municipal boundaries as of January 1, 2022. Population totals are from the Census Bureau's City Population Estimates program, 2023 vintage; all other data come the from the Census Bureau's 2022 American Community Survey 5-year estimates. Please note that percents may not sum to 100% due to rounding.

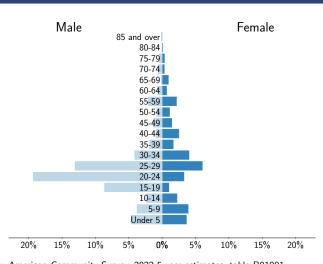
Questions? Please contact Claire Chan, GMA Research Analyst, at cchan@gacities.com.

# **Cusseta-Chattahoochee: Demographic and Social**



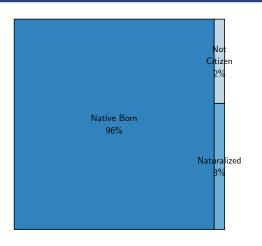


Age



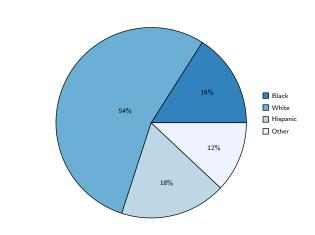
Source: American Community Survey, 2022 5-year estimates, table B01001

### Citizenship



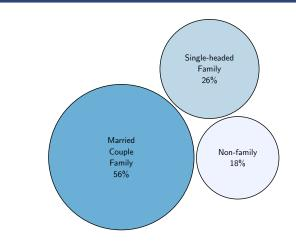
Source: American Community Survey, 2022 5-year estimates, table B05002

**Race and Ethnicity** 



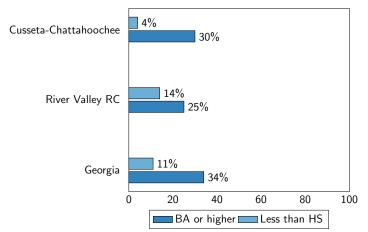
Source: American Community Survey, 2022 5-year estimates, table B03002

### Household Type



Source: American Community Survey, 2022 5-year estimates, table B11001

#### **Educational Attainment**



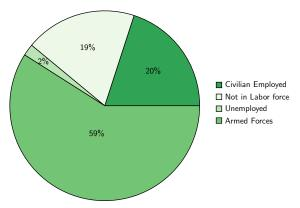
Source: American Community Survey, 2022 5-year estimates, table B15002



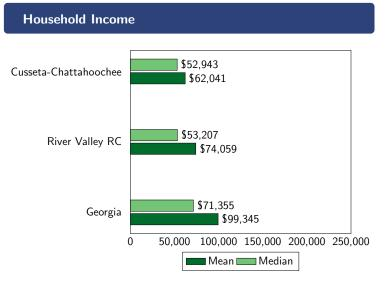
# **Cusseta-Chattahoochee: Economic**



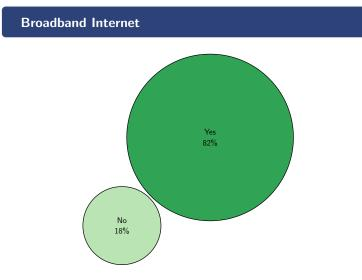
# Unemployment Rate: 8.4%<sup>†</sup>



Source: American Community Survey, 2022 5-year estimates, table B23001 <sup>†</sup>Note: Unemployment rate is based upon the civilian labor force.



Source: American Community Survey, 2022 5-year estimates, tables B19013 and B19025



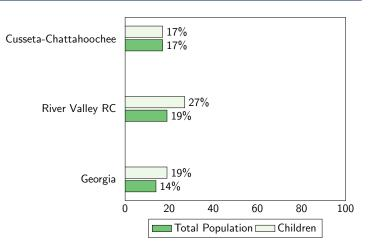
Source: American Community Survey, 2022 5-year estimates, table B28002

# Industry

Agriculture, forestry, fishing and hunting, and mining	0%
Construction	5%
Manufacturing	4%
Wholesale Trade	2%
Retail Trade	17%
Transportation and warehousing, and utilities	5%
Information	0%
Finance and insurance, real estate, rental, leasing	2%
Professional, scientific, mgt, administrative, waste mgt	17%
Educational services, and health care and social assistance	17%
Arts, entertainment, recreation, accommodation, food	15%
service	
Other services, except public administration	3%
Public administration	12%

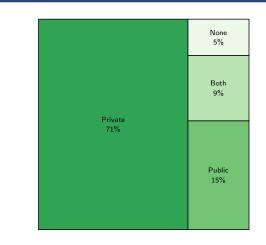
Source: American Community Survey, 2022 5-year estimates, table C24030

# Poverty



Source: American Community Survey, 2022 5-year estimates, table B17010

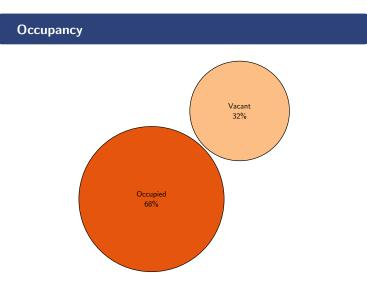
# Health Insurance



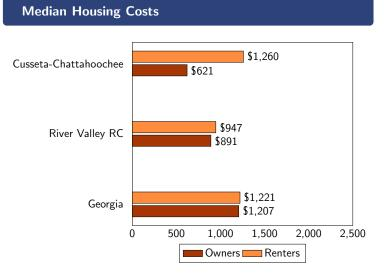
Source: American Community Survey, 2022 5-year estimates, table B18135



# **Cusseta-Chattahoochee: Housing**



#### Source: American Community Survey, 2022 5-year estimates, table B25002



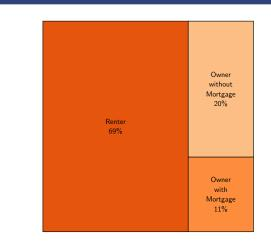
Source: American Community Survey, 2022 5-year estimates, tables B25088 and B25064

**Vehicles Available** 

3+ None 22% 1% 1 vehicle 34% 2 vehicles 44%

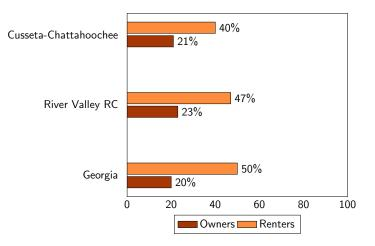
Source: American Community Survey, 2022 5-year estimates, table B25044

### Tenure and Mortgage Status



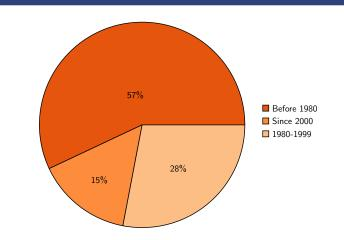
Source: American Community Survey, 2022 5-year estimates, tables B25009 and B25081

### Housing Cost-Burdened Households



Source: American Community Survey, 2022 5-year estimates, tables B25091 and B25070

# Year Structure Built



Source: American Community Survey, 2022 5-year estimates, table B25034

