

Dasher: 2024 GMA Member City Data Profile

This document presents a concise profile of Dasher based on the following three topic areas:

Demographic and Social Data

- Population
- Race and Ethnicity
- Age
- Household Type
- Citizenship
- Educational Attainment

Economic Data

- Labor Force Participation and Employment
- Industry
- Household Income
- Poverty
- Broadband Internet
- Health Insurance

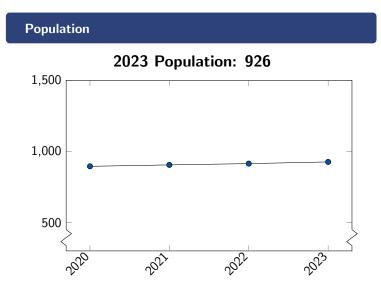
Housing Data

- Occupancy
- Tenure and Mortgage Status
- Median Housing Costs
- Housing Cost-Burdened Households
- Vehicles Available
- Year Structure Built

All data in this profile reflect municipal boundaries as of January 1, 2022. Population totals are from the Census Bureau's City Population Estimates program, 2023 vintage; all other data come the from the Census Bureau's 2022 American Community Survey 5-year estimates. Please note that percents may not sum to 100% due to rounding.

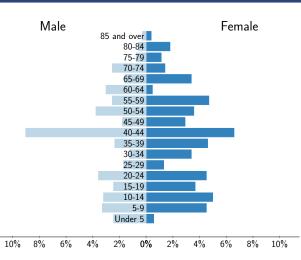
Questions? Please contact Claire Chan, GMA Research Analyst, at cchan@gacities.com.

Dasher: Demographic and Social






Age



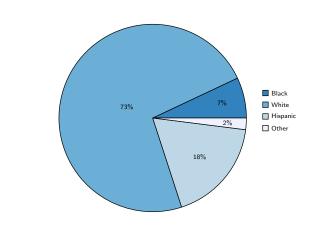
Source: American Community Survey, 2022 5-year estimates, table B01001

Citizenship



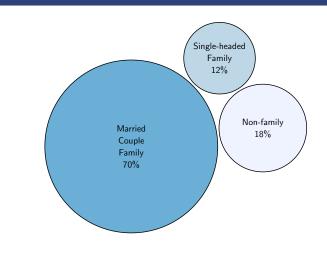
Source: American Community Survey, 2022 5-year estimates, table B05002

Race and Ethnicity



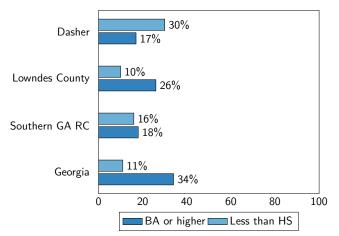
Source: American Community Survey, 2022 5-year estimates, table B03002

Household Type



Source: American Community Survey, 2022 5-year estimates, table B11001

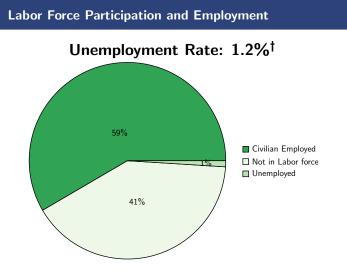
Educational Attainment



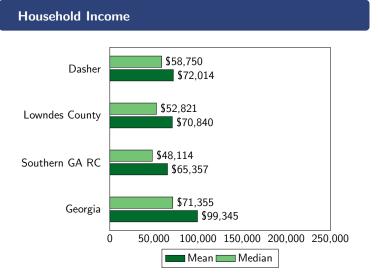
Source: American Community Survey, 2022 5-year estimates, table B15002



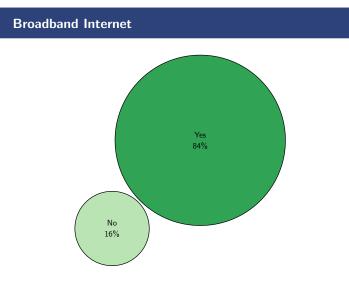
Dasher: Economic



Source: American Community Survey, 2022 5-year estimates, table B23001 † Note: Unemployment rate is based upon the civilian labor force.



Source: American Community Survey, 2022 5-year estimates, tables B19013 and B19025



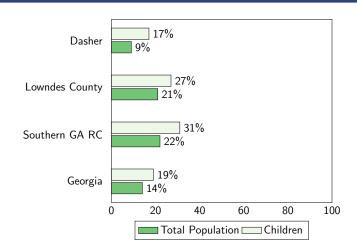
Source: American Community Survey, 2022 5-year estimates, table B28002

Industry

Agriculture, forestry, fishing and hunting, and mining	2%
Construction	22%
Manufacturing	13%
Wholesale Trade	2%
Retail Trade	4%
Transportation and warehousing, and utilities	6%
Information	1%
Finance and insurance, real estate, rental, leasing	5%
Professional, scientific, mgt, administrative, waste mgt	5%
Educational services, and health care and social assistance	17%
Arts, entertainment, recreation, accommodation, food	6%
service	
Other services, except public administration	7%
Public administration	10%

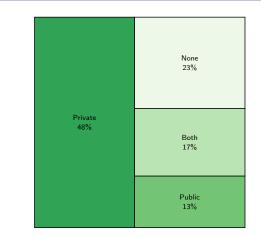
Source: American Community Survey, 2022 5-year estimates, table C24030





Source: American Community Survey, 2022 5-year estimates, table B17010

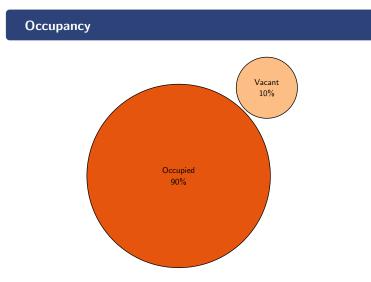
Health Insurance



Source: American Community Survey, 2022 5-year estimates, table B18135



Dasher: Housing



Source: American Community Survey, 2022 5-year estimates, table B25002

Owner without Mortgage 42% Renter 25% Owner with

Tenure and Mortgage Status

Source: American Community Survey, 2022 5-year estimates, tables B25009 and B25081

Mortgage 33%

Median Housing Costs \$847 Dasher \$951 Lowndes County \$965 \$807 Southern GA RC \$705 \$1,221 Georgia \$1,207 0 500 1,000 1,500 2,000 2,500 Owners 💳 Renters

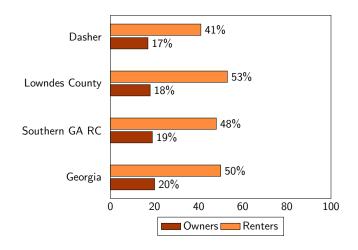
Source: American Community Survey, 2022 5-year estimates, tables B25088 and B25064

Vehicles Available

3+ None 46% 3% 2 vehicles 31%

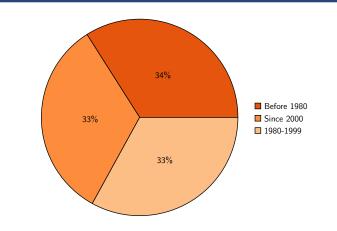
Source: American Community Survey, 2022 5-year estimates, table B25044

Housing Cost-Burdened Households



Source: American Community Survey, 2022 5-year estimates, tables B25091 and B25070

Year Structure Built



Source: American Community Survey, 2022 5-year estimates, table B25034

