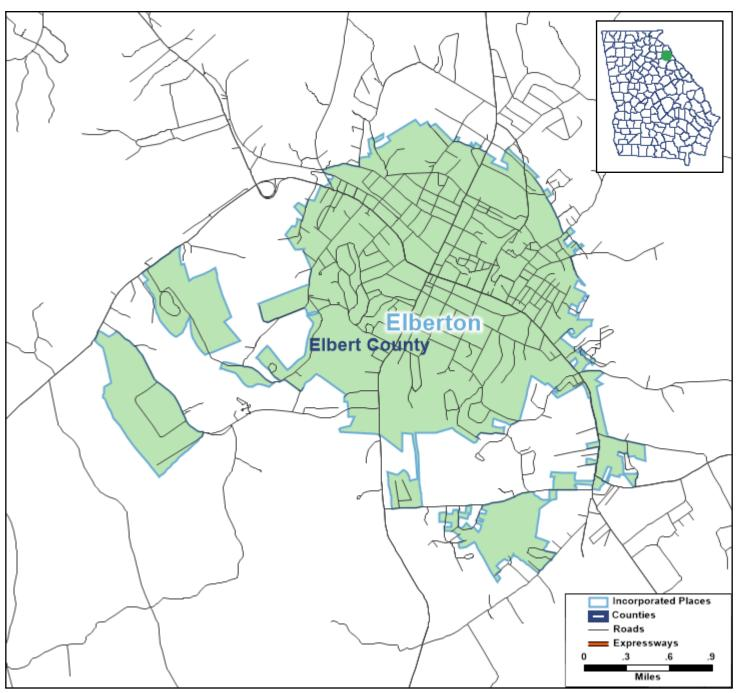
Elberton: 2024 GMA Member City Data Profile



This document presents a concise profile of Elberton based on the following three topic areas:

#### Demographic and Social Data

- Population
- Race and Ethnicity
- Age
- Household Type
- Citizenship
- Educational Attainment

### Economic Data

- Labor Force Participation and Employment
- Industry
- Household Income
- Poverty
- Broadband Internet
- Health Insurance

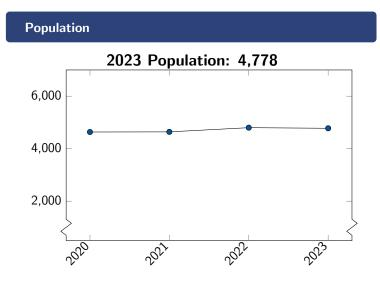
#### Housing Data

- Occupancy
- Tenure and Mortgage Status
- Median Housing Costs
- Housing Cost-Burdened Households
- Vehicles Available
- Year Structure Built

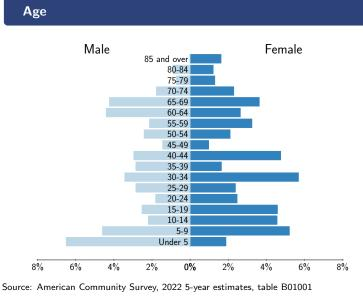
All data in this profile reflect municipal boundaries as of January 1, 2022. Population totals are from the Census Bureau's City Population Estimates program, 2023 vintage; all other data come the from the Census Bureau's 2022 American Community Survey 5-year estimates. Please note that percents may not sum to 100% due to rounding.

Questions? Please contact Claire Chan, GMA Research Analyst, at cchan@gacities.com.

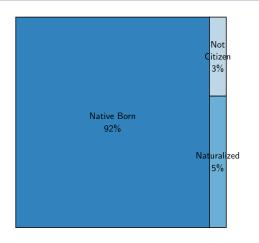
## **Elberton: Demographic and Social**



Source: U.S. Census Bureau, City Population Estimates, 2023 vintage

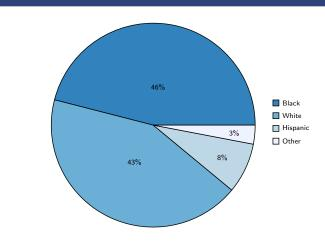


Citizenship



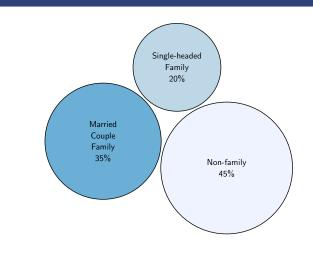
Source: American Community Survey, 2022 5-year estimates, table B05002

Race and Ethnicity



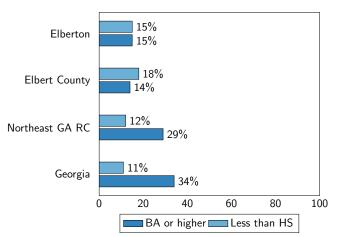
Source: American Community Survey, 2022 5-year estimates, table B03002

### Household Type



Source: American Community Survey, 2022 5-year estimates, table B11001

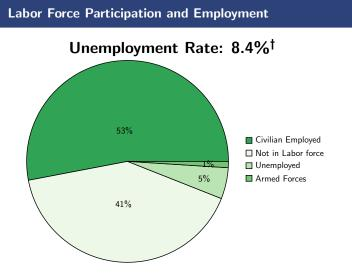
### **Educational Attainment**



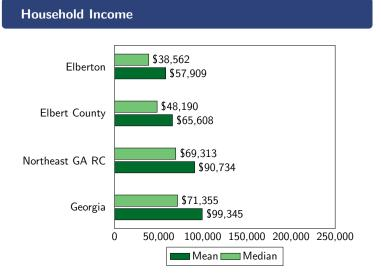
Source: American Community Survey, 2022 5-year estimates, table B15002



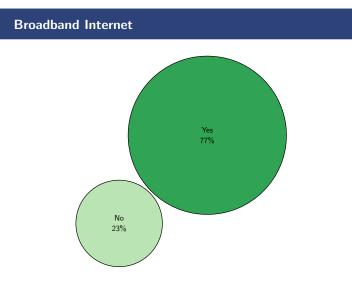
# **Elberton: Economic**



Source: American Community Survey, 2022 5-year estimates, table B23001  $^\dagger$ Note: Unemployment rate is based upon the civilian labor force.



Source: American Community Survey, 2022 5-year estimates, tables B19013 and B19025



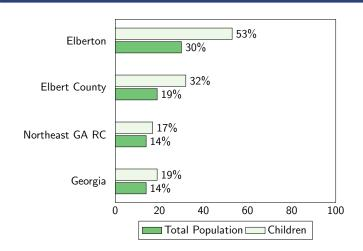
Source: American Community Survey, 2022 5-year estimates, table B28002

Industry

Agriculture, forestry, fishing and hunting, and mining	3%
Construction	11%
Manufacturing	28%
Wholesale Trade	3%
Retail Trade	17%
Transportation and warehousing, and utilities	2%
Information	2%
Finance and insurance, real estate, rental, leasing	2%
Professional, scientific, mgt, administrative, waste mgt	3%
Educational services, and health care and social assistance	13%
Arts, entertainment, recreation, accommodation, food	5%
service	
Other services, except public administration	4%
Public administration	8%

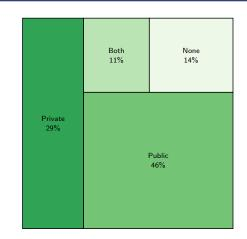
Source: American Community Survey, 2022 5-year estimates, table C24030

Poverty



Source: American Community Survey, 2022 5-year estimates, table B17010

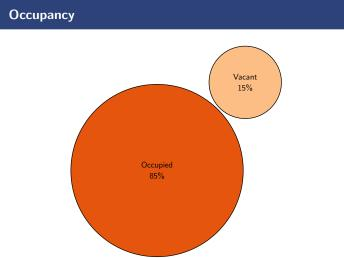
### Health Insurance



Source: American Community Survey, 2022 5-year estimates, table B18135



## **Elberton: Housing**



#### Source: American Community Survey, 2022 5-year estimates, table B25002

\$811

\$828

1,000

Owners 🗖

25%

\$1,076

\$1,165

\$1,221

\$1,207

1,500

Renters

2,000

2,500

\$672

\$563

500

**Median Housing Costs** 

Elberton

Georgia

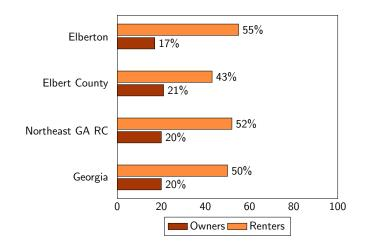
0

Elbert County

Northeast GA RC

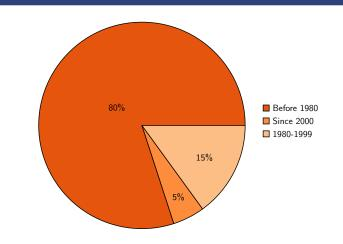
Source: American Community Survey, 2022 5-year estimates, tables B25009 and B25081

### Housing Cost-Burdened Households



Source: American Community Survey, 2022 5-year estimates, tables B25091 and B25070

### Year Structure Built



Source: American Community Survey, 2022 5-year estimates, table B25034



Source: American Community Survey, 2022 5-year estimates, tables B25088 and B25064

Source: American Community Survey, 2022 5-year estimates, table B25044

Tenure and Mortgage Status

