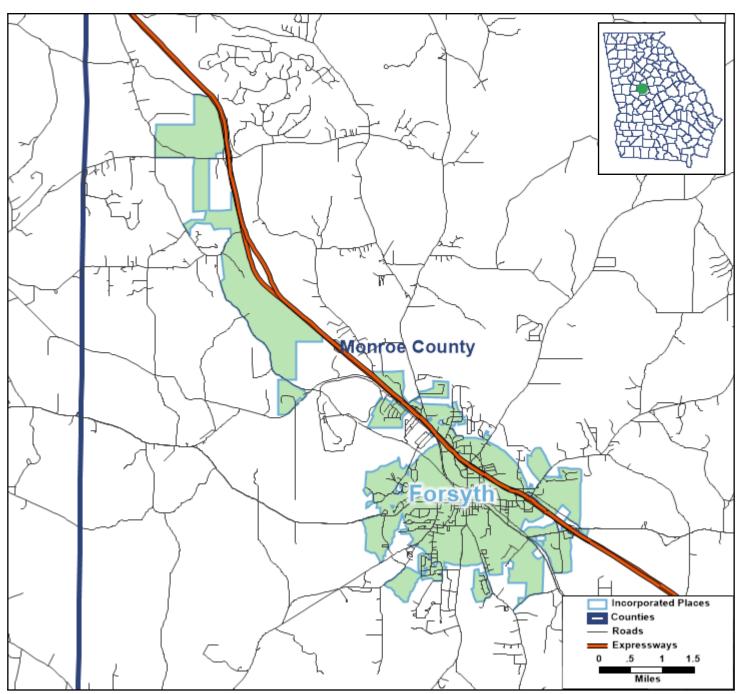
Forsyth: 2024 GMA Member City Data Profile



This document presents a concise profile of Forsyth based on the following three topic areas:

## Demographic and Social Data

- Population
- Race and Ethnicity
- Age
- Household Type
- Citizenship
- Educational Attainment

## Economic Data

- Labor Force Participation and Employment
- Industry
- Household Income
- Poverty
- Broadband Internet
- Health Insurance

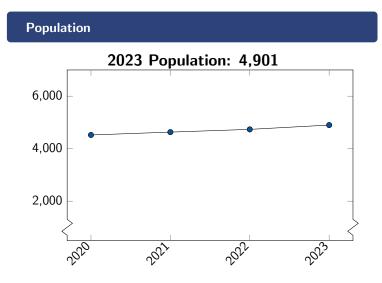
## Housing Data

- Occupancy
- Tenure and Mortgage Status
- Median Housing Costs
- Housing Cost-Burdened Households
- Vehicles Available
- Year Structure Built

All data in this profile reflect municipal boundaries as of January 1, 2022. Population totals are from the Census Bureau's City Population Estimates program, 2023 vintage; all other data come the from the Census Bureau's 2022 American Community Survey 5-year estimates. Please note that percents may not sum to 100% due to rounding.

Questions? Please contact Claire Chan, GMA Research Analyst, at cchan@gacities.com.

# Forsyth: Demographic and Social



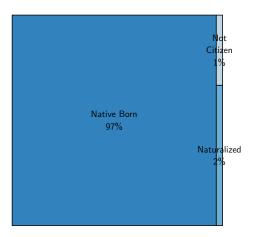
Source: U.S. Census Bureau, City Population Estimates, 2023 vintage

Male Female 85 and over 80-84 75-79 70-74 65-69 60-64 55-59 50-54 45-49 40-44 35-39 30-34 25-29 20-24 15-19 10-14 5-9 Under 5 6% 4% 2% 2% 6% 0% 4%

Source: American Community Survey, 2022 5-year estimates, table B01001

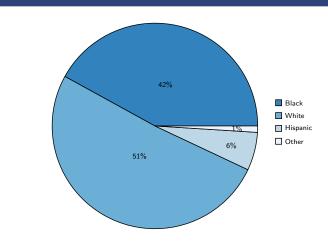
Citizenship

Age



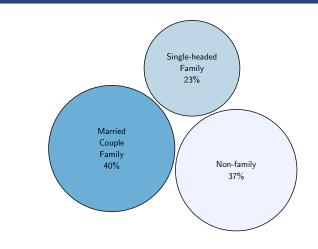
Source: American Community Survey, 2022 5-year estimates, table B05002

# Race and Ethnicity



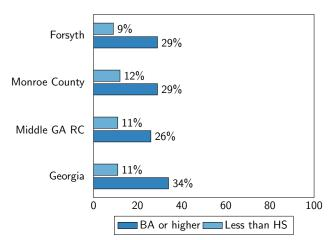
Source: American Community Survey, 2022 5-year estimates, table B03002

# Household Type



Source: American Community Survey, 2022 5-year estimates, table B11001

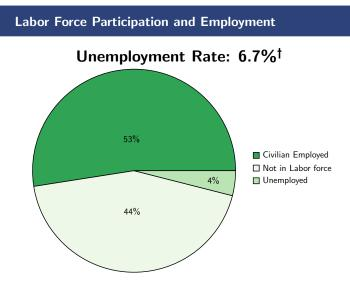
## **Educational Attainment**



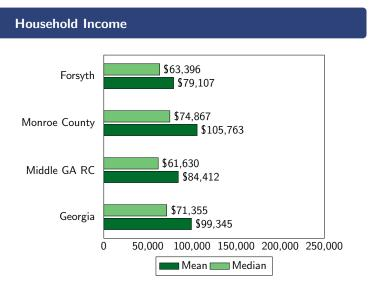
Source: American Community Survey, 2022 5-year estimates, table B15002



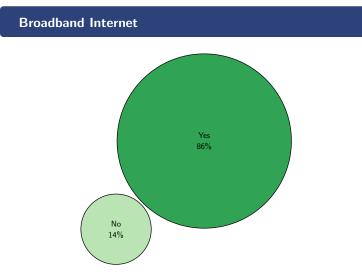
# Forsyth: Economic



Source: American Community Survey, 2022 5-year estimates, table B23001  $^\dagger Note:$  Unemployment rate is based upon the civilian labor force.



Source: American Community Survey, 2022 5-year estimates, tables B19013 and B19025



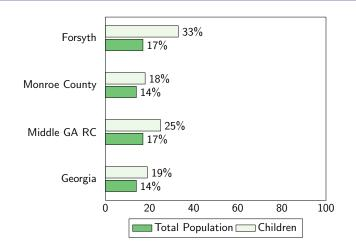
#### Source: American Community Survey, 2022 5-year estimates, table B28002

Industry

	<b>~^</b> /
Agriculture, forestry, fishing and hunting, and mining	0%
Construction	5%
Manufacturing	6%
Wholesale Trade	3%
Retail Trade	6%
Transportation and warehousing, and utilities	6%
Information	0%
Finance and insurance, real estate, rental, leasing	6%
Professional, scientific, mgt, administrative, waste mgt	11%
Educational services, and health care and social assistance	24%
Arts, entertainment, recreation, accommodation, food	8%
service	
Other services, except public administration	6%
Public administration	20%

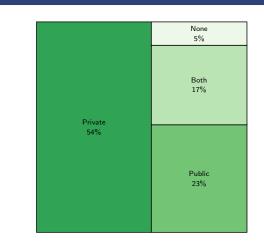
Source: American Community Survey, 2022 5-year estimates, table C24030





Source: American Community Survey, 2022 5-year estimates, table B17010

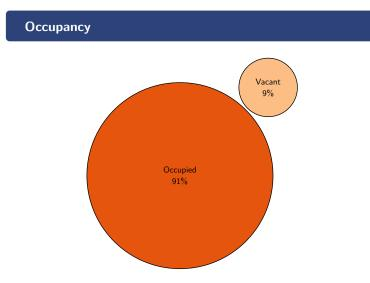
#### **Health Insurance**



Source: American Community Survey, 2022 5-year estimates, table B18135

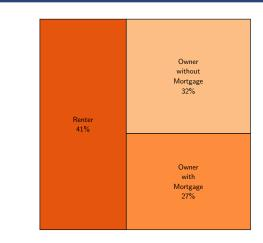


# Forsyth: Housing

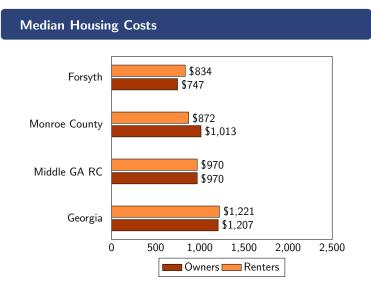


Source: American Community Survey, 2022 5-year estimates, table B25002

# Tenure and Mortgage Status



Source: American Community Survey, 2022 5-year estimates, tables B25009 and B25081

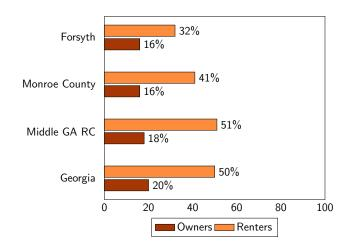


Source: American Community Survey, 2022 5-year estimates, tables B25088 and B25064

Vehicles Available

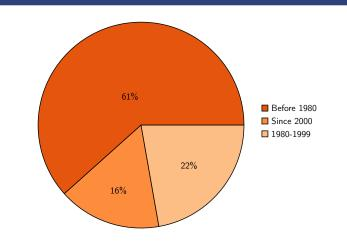
Source: American Community Survey, 2022 5-year estimates, table B25044

# Housing Cost-Burdened Households



Source: American Community Survey, 2022 5-year estimates, tables B25091 and B25070

# Year Structure Built



Source: American Community Survey, 2022 5-year estimates, table B25034

