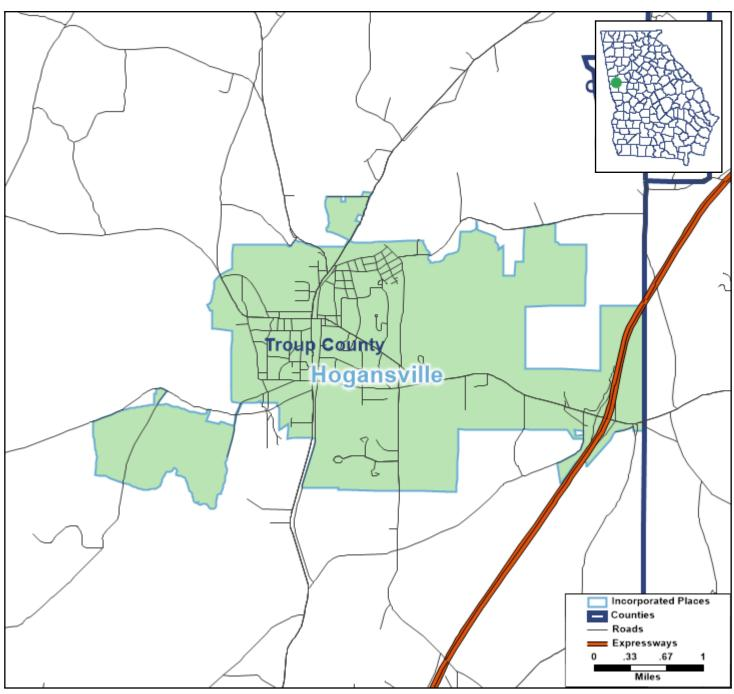
Hogansville: 2024 GMA Member City Data Profile



This document presents a concise profile of Hogansville based on the following three topic areas:

Demographic and Social Data

- Population
- Race and Ethnicity
- Age
- Household Type
- Citizenship
- Educational Attainment

Economic Data

- Labor Force Participation and Employment
- Industry
- Household Income
- Poverty
- Broadband Internet
- Health Insurance

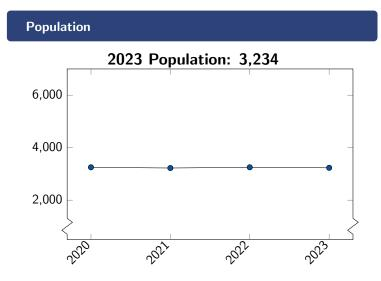
Housing Data

- Occupancy
- Tenure and Mortgage Status
- Median Housing Costs
- Housing Cost-Burdened Households
- Vehicles Available
- Year Structure Built

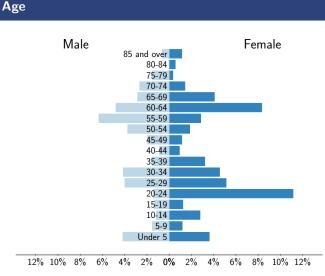
All data in this profile reflect municipal boundaries as of January 1, 2022. Population totals are from the Census Bureau's City Population Estimates program, 2023 vintage; all other data come the from the Census Bureau's 2022 American Community Survey 5-year estimates. Please note that percents may not sum to 100% due to rounding.

Questions? Please contact Claire Chan, GMA Research Analyst, at cchan@gacities.com.

Hogansville: Demographic and Social

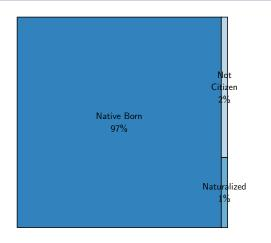


Source: U.S. Census Bureau, City Population Estimates, 2023 vintage



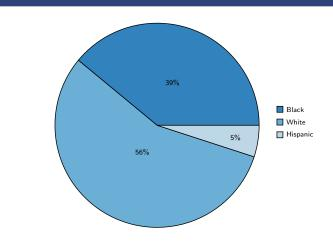
Source: American Community Survey, 2022 5-year estimates, table B01001

Citizenship



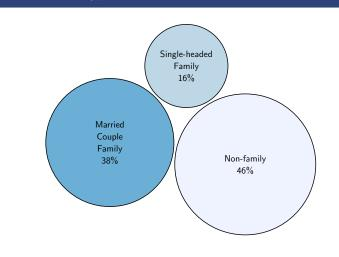
Source: American Community Survey, 2022 5-year estimates, table B05002

Race and Ethnicity



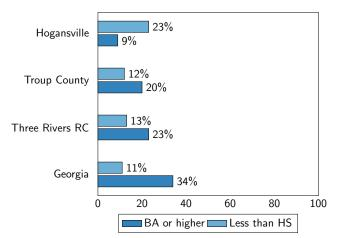
Source: American Community Survey, 2022 5-year estimates, table B03002

Household Type



Source: American Community Survey, 2022 5-year estimates, table B11001

Educational Attainment

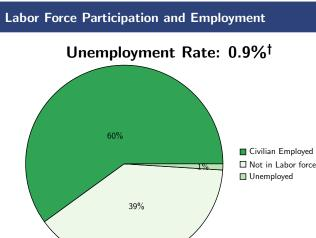


Source: American Community Survey, 2022 5-year estimates, table B15002



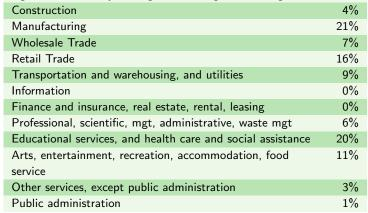
Hogansville: Economic

Industry



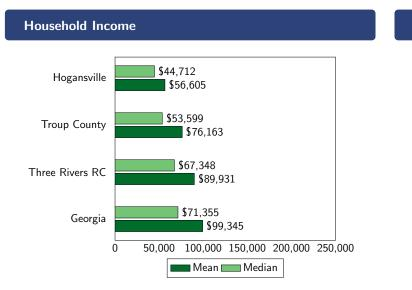
Source: American Community Survey, 2022 5-year estimates, table B23001 $^\dagger {\rm Note:}$ Unemployment rate is based upon the civilian labor force.

Agriculture, forestry, fishing and hunting, and mining Construction

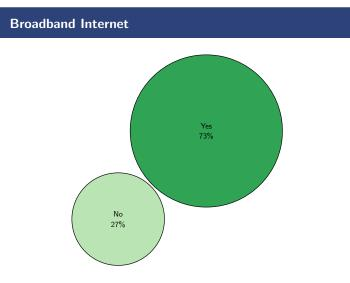


0%

Source: American Community Survey, 2022 5-year estimates, table C24030

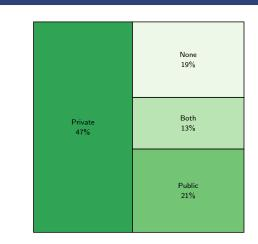


Source: American Community Survey, 2022 5-year estimates, tables B19013 and B19025



Source: American Community Survey, 2022 5-year estimates, table B17010

Health Insurance

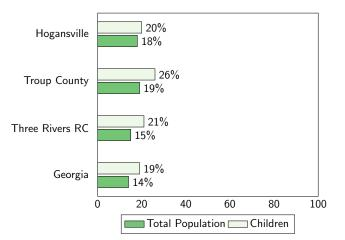


Source: American Community Survey, 2022 5-year estimates, table B28002

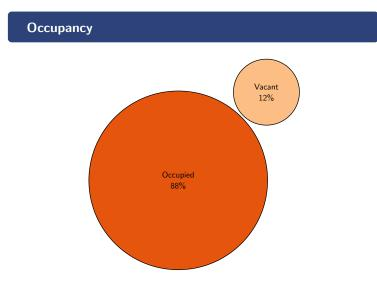
Source: American Community Survey, 2022 5-year estimates, table B18135



Poverty

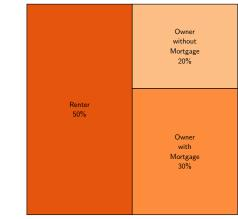


Hogansville: Housing

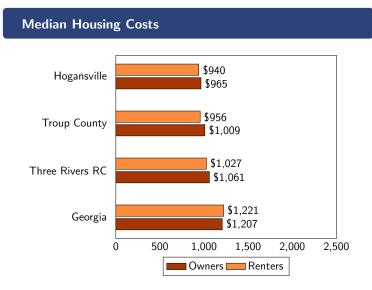


Source: American Community Survey, 2022 5-year estimates, table B25002

Tenure and Mortgage Status



Source: American Community Survey, 2022 5-year estimates, tables B25009 and B25081



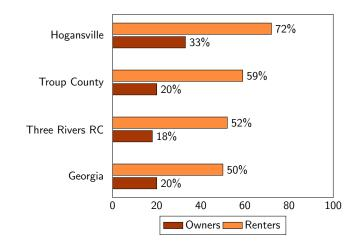
Source: American Community Survey, 2022 5-year estimates, tables B25088 and B25064

Vehicles Available

3+ 22% None 11% 39% 2 vehicles 28%

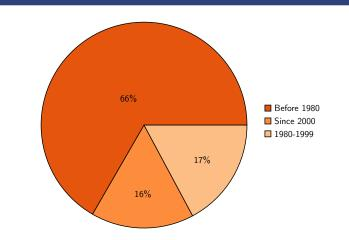
Source: American Community Survey, 2022 5-year estimates, table B25044

Housing Cost-Burdened Households



Source: American Community Survey, 2022 5-year estimates, tables B25091 and B25070

Year Structure Built



Source: American Community Survey, 2022 5-year estimates, table B25034

