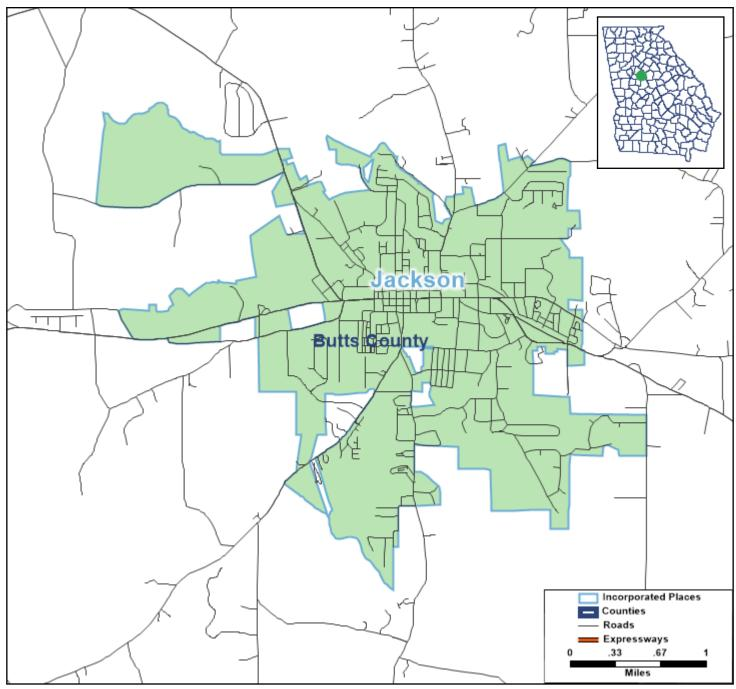
Jackson: 2024 GMA Member City Data Profile



This document presents a concise profile of Jackson based on the following three topic areas:

#### Demographic and Social Data

- Population
- Race and Ethnicity
- Age
- Household Type
- Citizenship
- Educational Attainment

### Economic Data

- Labor Force Participation and Employment
- Industry
- Household Income
- Poverty
- Broadband Internet
- Health Insurance

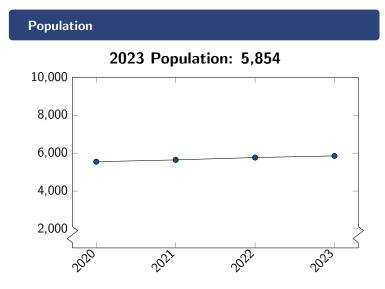
### Housing Data

- Occupancy
- Tenure and Mortgage Status
- Median Housing Costs
- Housing Cost-Burdened Households
- Vehicles Available
- Year Structure Built

All data in this profile reflect municipal boundaries as of January 1, 2022. Population totals are from the Census Bureau's City Population Estimates program, 2023 vintage; all other data come the from the Census Bureau's 2022 American Community Survey 5-year estimates. Please note that percents may not sum to 100% due to rounding.

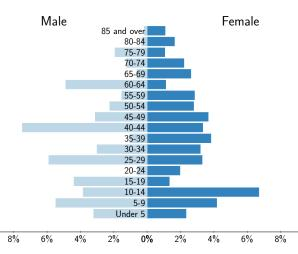
Questions? Please contact Claire Chan, GMA Research Analyst, at cchan@gacities.com.

# Jackson: Demographic and Social



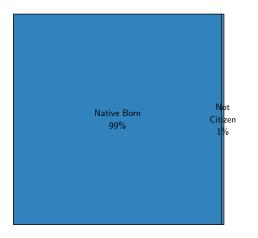
Source: U.S. Census Bureau, City Population Estimates, 2023 vintage

#### Age



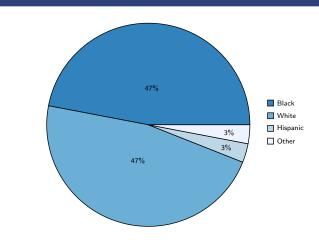
Source: American Community Survey, 2022 5-year estimates, table B01001

### Citizenship



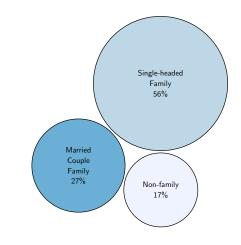
Source: American Community Survey, 2022 5-year estimates, table B05002

### Race and Ethnicity



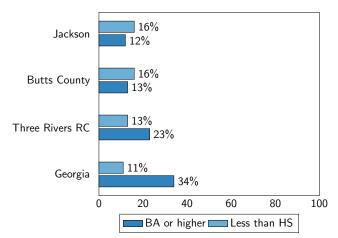
Source: American Community Survey, 2022 5-year estimates, table B03002

## Household Type



Source: American Community Survey, 2022 5-year estimates, table B11001

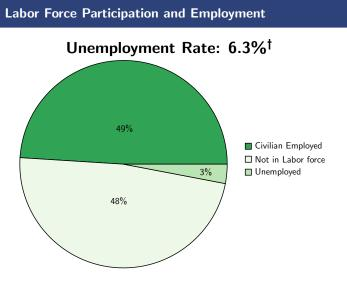
### **Educational Attainment**



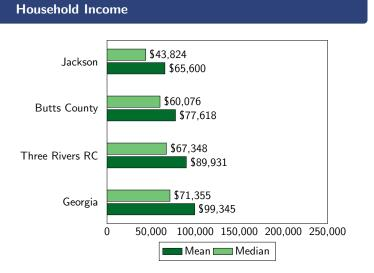
Source: American Community Survey, 2022 5-year estimates, table B15002



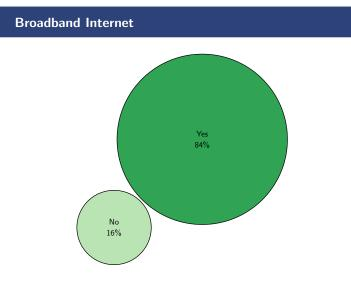
# Jackson: Economic



Source: American Community Survey, 2022 5-year estimates, table B23001  $^\dagger$ **Note:** Unemployment rate is based upon the civilian labor force.



Source: American Community Survey, 2022 5-year estimates, tables B19013 and B19025



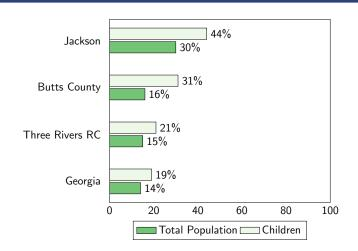
Source: American Community Survey, 2022 5-year estimates, table B28002

Industry

Agriculture, forestry, fishing and hunting, and mining	0%
Construction	4%
Manufacturing	12%
Wholesale Trade	1%
Retail Trade	28%
Transportation and warehousing, and utilities	7%
Information	1%
Finance and insurance, real estate, rental, leasing	4%
Professional, scientific, mgt, administrative, waste mgt	5%
Educational services, and health care and social assistance	22%
Arts, entertainment, recreation, accommodation, food	12%
service	
Other services, except public administration	3%
Public administration	2%

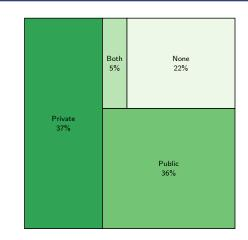
Source: American Community Survey, 2022 5-year estimates, table C24030

Poverty



Source: American Community Survey, 2022 5-year estimates, table B17010

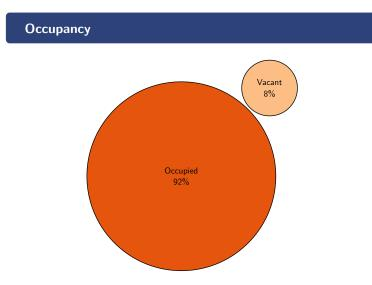
# Health Insurance



Source: American Community Survey, 2022 5-year estimates, table B18135



# Jackson: Housing



#### Source: American Community Survey, 2022 5-year estimates, table B25002

**Median Housing Costs** 

Jackson

Georgia

**Vehicles Available** 

0

Butts County

Three Rivers RC

Source: American Community Survey, 2022 5-year estimates, tables B25009 and B25081

Owner without Mortgage 30%

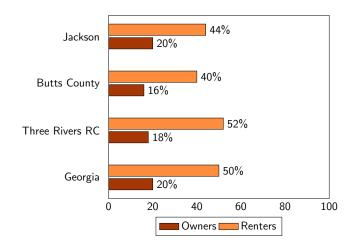
Owner with Mortgage 21%

# Housing Cost-Burdened Households

Renter

49%

Tenure and Mortgage Status



Source: American Community Survey, 2022 5-year estimates, tables B25088 and B25064

500

\$826

\$961

\$1,027

\$1,061

\$1,221

\$1,207

Owners 🚃 Renters

1,500

2,000

2,500

\$876

1,000

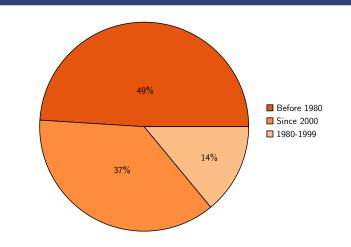
\$684

3+ None 12% 1 vehicle 31% 2 vehicles 41%

Source: American Community Survey, 2022 5-year estimates, table B25044

Source: American Community Survey, 2022 5-year estimates, tables B25091 and B25070

# Year Structure Built



Source: American Community Survey, 2022 5-year estimates, table B25034

