

This document presents a concise profile of Ludowici based on the following three topic areas:

Demographic and Social Data

- Population
- Race and Ethnicity
- Age
- Household Type
- Citizenship
- Educational Attainment

Economic Data

- Labor Force Participation and Employment
- Industry
- Household Income
- Poverty
- Broadband Internet
- Health Insurance

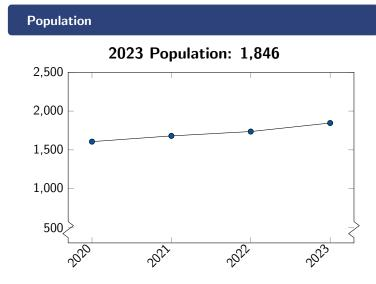
Housing Data

- Occupancy
- Tenure and Mortgage Status
- Median Housing Costs
- Housing Cost-Burdened Households
- Vehicles Available
- Year Structure Built

All data in this profile reflect municipal boundaries as of January 1, 2022. Population totals are from the Census Bureau's City Population Estimates program, 2023 vintage; all other data come the from the Census Bureau's 2022 American Community Survey 5-year estimates. Please note that percents may not sum to 100% due to rounding.

Questions? Please contact Claire Chan, GMA Research Analyst, at cchan@gacities.com.

Ludowici: Demographic and Social

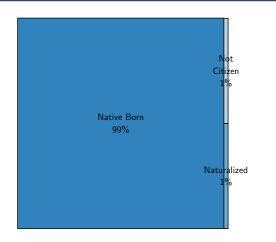




Age Male Female 85 and over 80-84 75-79 70-74 65-69 60-64 55-59 50-54 45-49 40-44 35-39 30-34 25-29 20-24 15-19 10-14 5-9 Under 5 12% 10% 8% 6% 4% 2% 0% 2% 4% 6% 8% 10% 12%

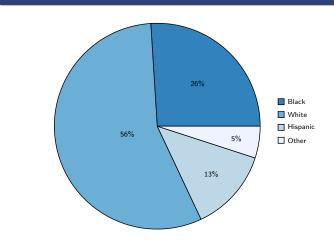
Source: American Community Survey, 2022 5-year estimates, table B01001

Citizenship



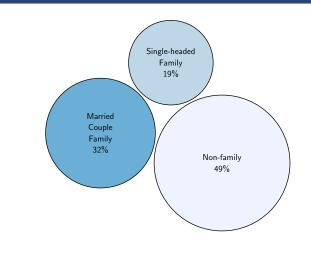
Source: American Community Survey, 2022 5-year estimates, table B05002

Race and Ethnicity



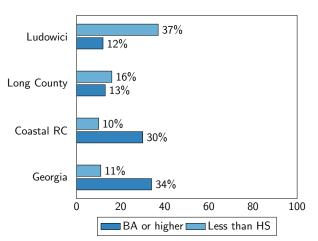
Source: American Community Survey, 2022 5-year estimates, table B03002

Household Type



Source: American Community Survey, 2022 5-year estimates, table B11001

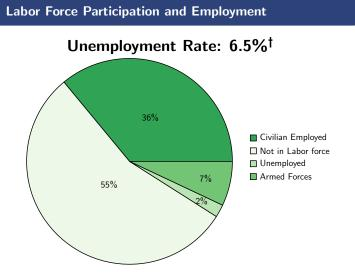
Educational Attainment



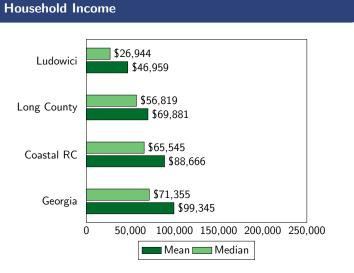
Source: American Community Survey, 2022 5-year estimates, table B15002



Ludowici: Economic



Source: American Community Survey, 2022 5-year estimates, table B23001 † Note: Unemployment rate is based upon the civilian labor force.



Source: American Community Survey, 2022 5-year estimates, tables B19013 and B19025

Broadband Internet

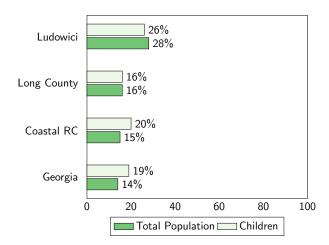
Source: American Community Survey, 2022 5-year estimates, table B28002

Industry

Agriculture, forestry, fishing and hunting, and mining	0%
Construction	4%
Manufacturing	10%
Wholesale Trade	3%
Retail Trade	9%
Transportation and warehousing, and utilities	13%
Information	2%
Finance and insurance, real estate, rental, leasing	3%
Professional, scientific, mgt, administrative, waste mgt	12%
Educational services, and health care and social assistance	32%
Arts, entertainment, recreation, accommodation, food	3%
service	
Other services, except public administration	3%
Public administration	4%

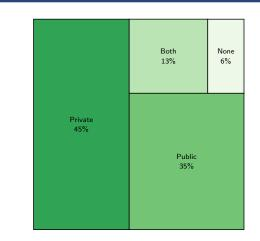
Source: American Community Survey, 2022 5-year estimates, table C24030





Source: American Community Survey, 2022 5-year estimates, table B17010

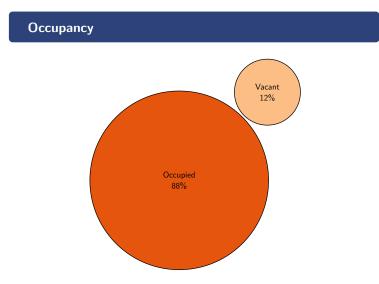
Health Insurance



Source: American Community Survey, 2022 5-year estimates, table B18135



Ludowici: Housing



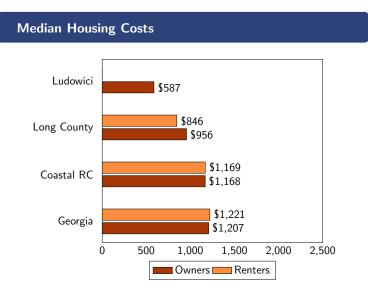
Source: American Community Survey, 2022 5-year estimates, table B25002

Renter 56%

Owner without Mortgage 27%

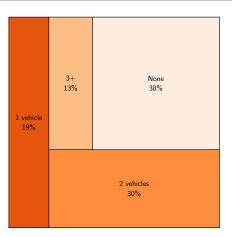
Owner with Mortgage 18%

Source: American Community Survey, 2022 5-year estimates, tables B25009 and B25081



Source: American Community Survey, 2022 5-year estimates, tables B25088 and B25064

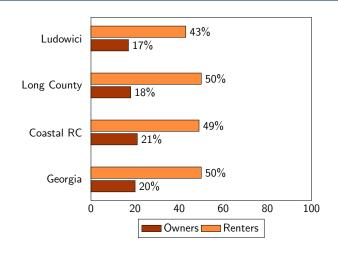
Vehicles Available



Source: American Community Survey, 2022 5-year estimates, table B25044

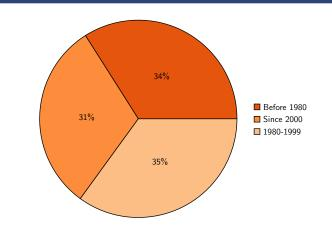
Housing Cost-Burdened Households

Tenure and Mortgage Status



Source: American Community Survey, 2022 5-year estimates, tables B25091 and B25070

Year Structure Built



Source: American Community Survey, 2022 5-year estimates, table B25034

