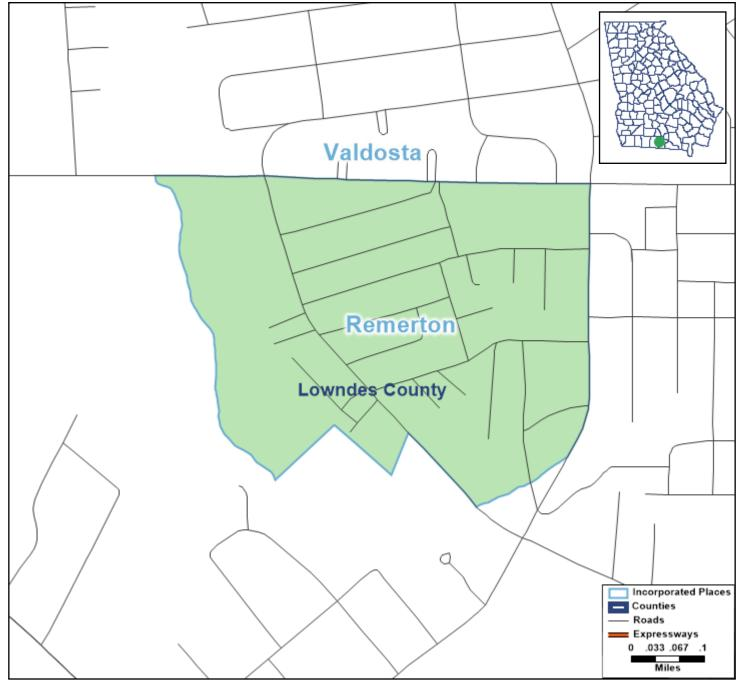
# Remerton: 2024 GMA Member City Data Profile



This document presents a concise profile of Remerton based on the following three topic areas:

#### **Demographic and Social Data**

- Population
- Race and Ethnicity
- Age
- Household Type
- Citizenship
- Educational Attainment

#### **Economic Data**

- Labor Force Participation and Employment
- Industry
- Household Income
- Poverty
- Broadband Internet
- Health Insurance

#### **Housing Data**

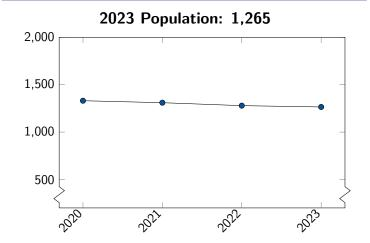
- Occupancy
- Tenure and Mortgage Status
- Median Housing Costs
- Housing Cost-Burdened Households
- Vehicles Available
- Year Structure Built

All data in this profile reflect municipal boundaries as of January 1, 2022. Population totals are from the Census Bureau's City Population Estimates program, 2023 vintage; all other data come the from the Census Bureau's 2022 American Community Survey 5-year estimates. Please note that percents may not sum to 100% due to rounding.

Questions? Please contact Claire Chan, GMA Research Analyst, at cchan@gacities.com.

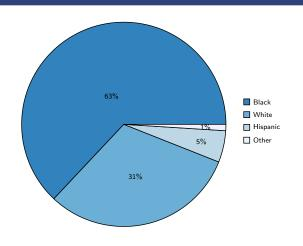
# Remerton: Demographic and Social

#### **Population**



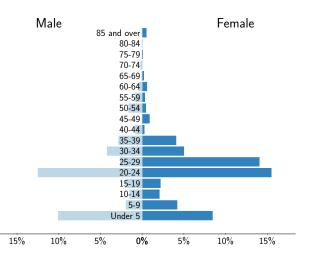
Source: U.S. Census Bureau, City Population Estimates, 2023 vintage

### Race and Ethnicity



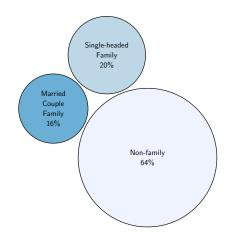
Source: American Community Survey, 2022 5-year estimates, table B03002

## Age



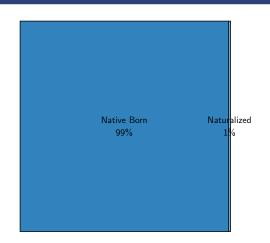
Source: American Community Survey, 2022 5-year estimates, table B01001

### Household Type



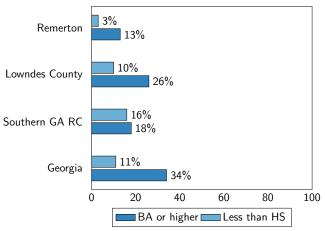
Source: American Community Survey, 2022 5-year estimates, table B11001

#### Citizenship



Source: American Community Survey, 2022 5-year estimates, table B05002

## **Educational Attainment**

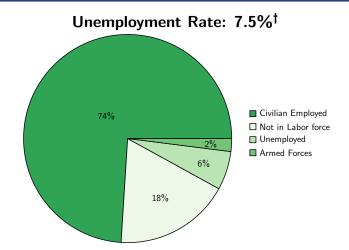


Source: American Community Survey, 2022 5-year estimates, table B15002



# Remerton: Economic

### Labor Force Participation and Employment



Source: American Community Survey, 2022 5-year estimates, table B23001

## <sup>†</sup>Note: Unemployment rate is based upon the civilian labor force.

### \$25,052 Remerton \$35,190 \$52,821 Lowndes County \$70,840 \$48,114 Southern GA RC \$65,357 \$71,355 Georgia \$99,345 0 50,000 100,000 150,000 200,000 250,000

Source: American Community Survey, 2022 5-year estimates, tables B19013 and B19025

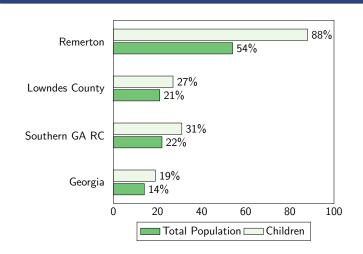
■ Mean 🚃 Median

## Industry

Construction 29%  Manufacturing 69%  Wholesale Trade 55%  Retail Trade 16%  Transportation and warehousing, and utilities 39%  Information 09%  Finance and insurance, real estate, rental, leasing 49%  Professional, scientific, mgt, administrative, waste mgt 29%  Educational services, and health care and social assistance 23%  Arts, entertainment, recreation, accommodation, food 28%
Wholesale Trade 5% Retail Trade 16% Transportation and warehousing, and utilities 3% Information 0% Finance and insurance, real estate, rental, leasing 4% Professional, scientific, mgt, administrative, waste mgt 2% Educational services, and health care and social assistance 23%
Retail Trade 16% Transportation and warehousing, and utilities 3% Information 0% Finance and insurance, real estate, rental, leasing 4% Professional, scientific, mgt, administrative, waste mgt 2% Educational services, and health care and social assistance 23%
Transportation and warehousing, and utilities 3% Information 0% Finance and insurance, real estate, rental, leasing 4% Professional, scientific, mgt, administrative, waste mgt 2% Educational services, and health care and social assistance 23%
Information 0% Finance and insurance, real estate, rental, leasing 4% Professional, scientific, mgt, administrative, waste mgt 2% Educational services, and health care and social assistance 23%
Finance and insurance, real estate, rental, leasing  4% Professional, scientific, mgt, administrative, waste mgt  Educational services, and health care and social assistance  23%
Professional, scientific, mgt, administrative, waste mgt 2% Educational services, and health care and social assistance 23%
Educational services, and health care and social assistance 23%
,
Arts entertainment recreation accommodation food 28%
Arts, entertainment, recreation, accommodation, rood
service
Other services, except public administration 0%
Public administration 1%

Source: American Community Survey, 2022 5-year estimates, table C24030

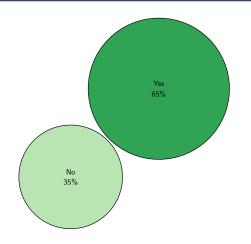
#### **Poverty**



Source: American Community Survey, 2022 5-year estimates, table B17010

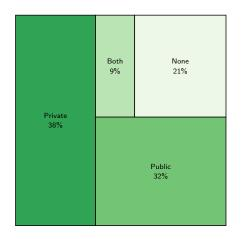
#### **Broadband Internet**

**Household Income** 



Source: American Community Survey, 2022 5-year estimates, table B28002

#### **Health Insurance**

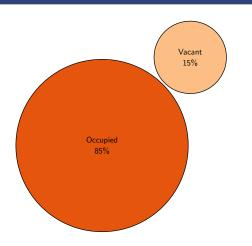


Source: American Community Survey, 2022 5-year estimates, table B18135




# Remerton: Housing

### Occupancy



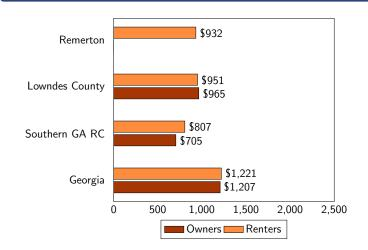
Source: American Community Survey, 2022 5-year estimates, table B25002

## **Tenure and Mortgage Status**



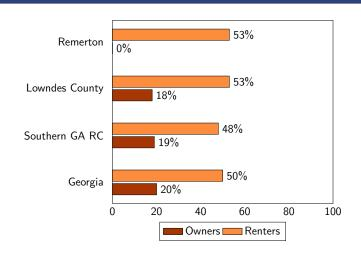
Source: American Community Survey, 2022 5-year estimates, tables B25009 and B25081

### **Median Housing Costs**



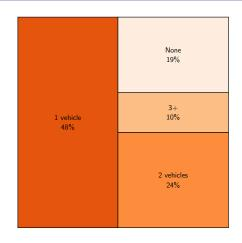
Source: American Community Survey, 2022 5-year estimates, tables B25088 and B25064

### **Housing Cost-Burdened Households**



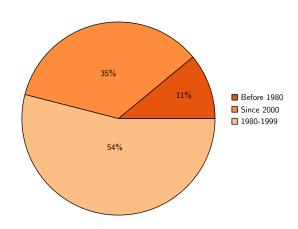
Source: American Community Survey, 2022 5-year estimates, tables B25091 and B25070

#### **Vehicles Available**



Source: American Community Survey, 2022 5-year estimates, table B25044

### Year Structure Built



Source: American Community Survey, 2022 5-year estimates, table B25034

