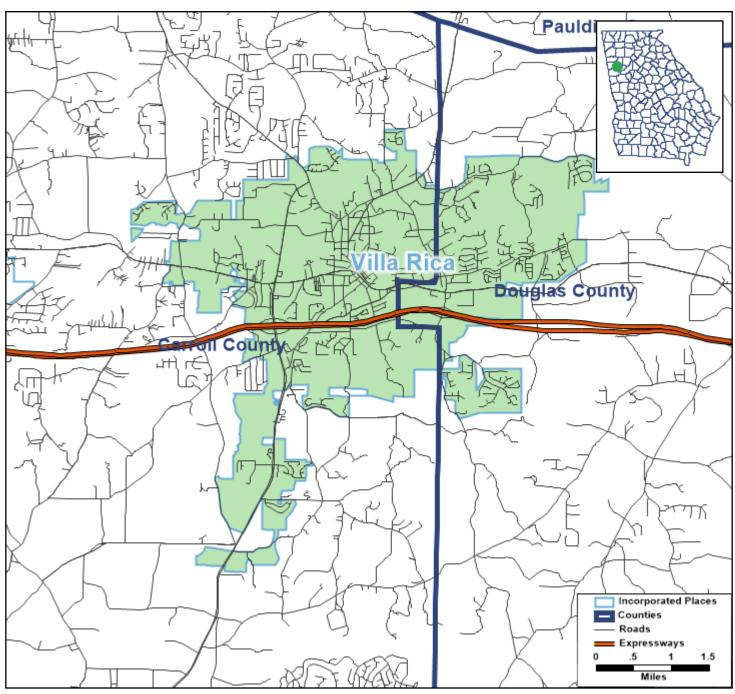
Villa Rica: 2024 GMA Member City Data Profile



This document presents a concise profile of Villa Rica based on the following three topic areas:

Demographic and Social Data

- Population
- Race and Ethnicity
- Age
- Household Type
- Citizenship
- Educational Attainment

Economic Data

- Labor Force Participation and Employment
- Industry
- Household Income
- Poverty
- Broadband Internet
- Health Insurance

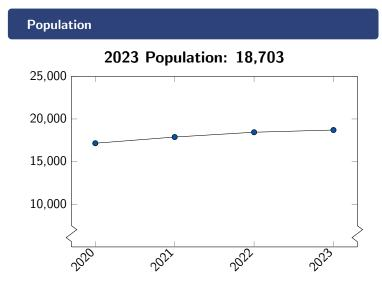
Housing Data

- Occupancy
- Tenure and Mortgage Status
- Median Housing Costs
- Housing Cost-Burdened Households
- Vehicles Available
- Year Structure Built

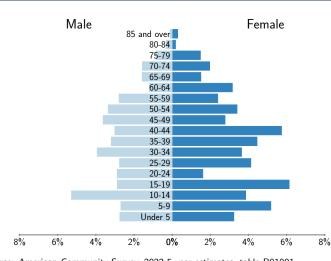
All data in this profile reflect municipal boundaries as of January 1, 2022. Population totals are from the Census Bureau's City Population Estimates program, 2023 vintage; all other data come the from the Census Bureau's 2022 American Community Survey 5-year estimates. Please note that percents may not sum to 100% due to rounding.

Questions? Please contact Claire Chan, GMA Research Analyst, at cchan@gacities.com.

Villa Rica: Demographic and Social



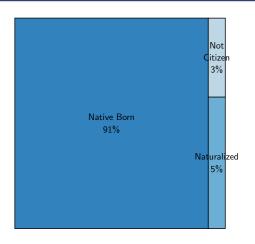




Source: American Community Survey, 2022 5-year estimates, table B01001

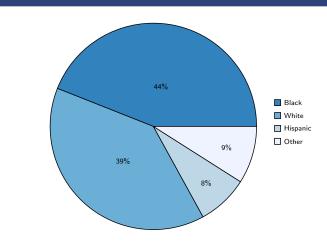
Citizenship

Age



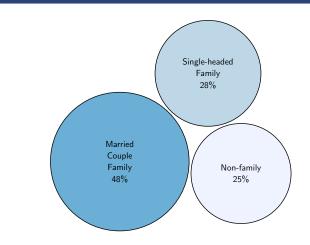
Source: American Community Survey, 2022 5-year estimates, table B05002

Race and Ethnicity



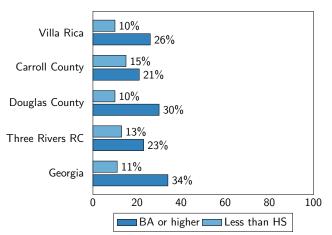
Source: American Community Survey, 2022 5-year estimates, table B03002

Household Type



Source: American Community Survey, 2022 5-year estimates, table B11001

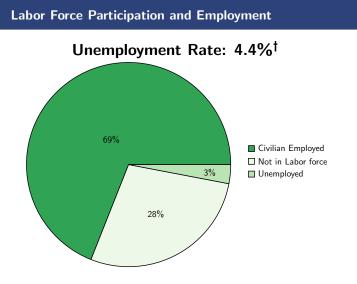
Educational Attainment



Source: American Community Survey, 2022 5-year estimates, table B15002



Villa Rica: Economic

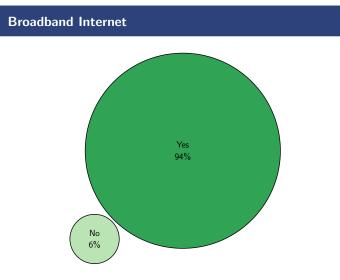


Source: American Community Survey, 2022 5-year estimates, table B23001 † **Note:** Unemployment rate is based upon the civilian labor force.

Household IncomeVilla Rica\$82,373Carroll County\$66,895Carroll County\$84,126Douglas County\$76,930Three Rivers RC\$67,348\$89,931

Georgia \$71,355 \$99,345 0 50,000 100,000 150,000 200,000 250,000 Mean Median

Source: American Community Survey, 2022 5-year estimates, tables B19013 and B19025



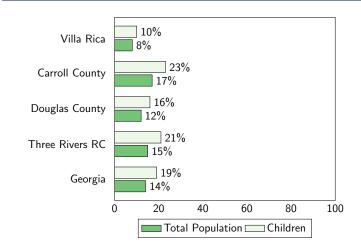
Source: American Community Survey, 2022 5-year estimates, table B28002

Industry

Agriculture, forestry, fishing and hunting, and mining	0%
Construction	4%
Manufacturing	15%
Wholesale Trade	2%
Retail Trade	15%
Transportation and warehousing, and utilities	10%
Information	4%
Finance and insurance, real estate, rental, leasing	3%
Professional, scientific, mgt, administrative, waste mgt	13%
Educational services, and health care and social assistance	21%
Arts, entertainment, recreation, accommodation, food	5%
service	
Other services, except public administration	3%
Public administration	5%

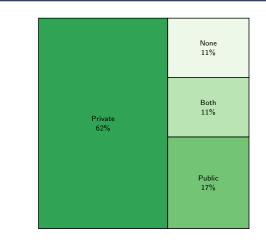
Source: American Community Survey, 2022 5-year estimates, table C24030

Poverty



Source: American Community Survey, 2022 5-year estimates, table B17010

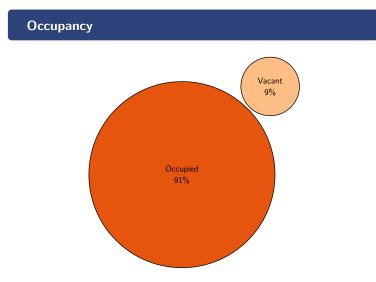
Health Insurance



Source: American Community Survey, 2022 5-year estimates, table B18135

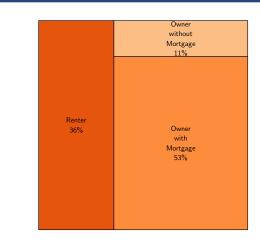


Villa Rica: Housing



Source: American Community Survey, 2022 5-year estimates, table B25002

Tenure and Mortgage Status

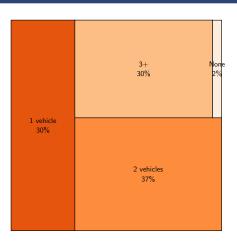


Source: American Community Survey, 2022 5-year estimates, tables B25009 and B25081

Median Housing Costs \$1,296 Villa Rica \$1,400 \$1,055 Carroll County \$1,003 \$1,326 **Douglas County** \$1,316 \$1,027 Three Rivers RC \$1,061 \$1,221 Georgia \$1,207 0 500 1,000 1,500 2,000 2,500 Owners 🚃 Renters

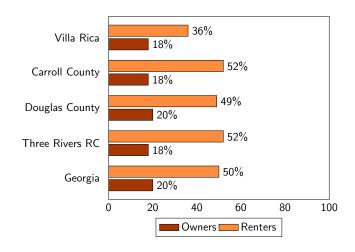
Source: American Community Survey, 2022 5-year estimates, tables B25088 and B25064

Vehicles Available



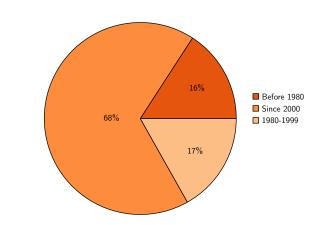
Source: American Community Survey, 2022 5-year estimates, table B25044

Housing Cost-Burdened Households



Source: American Community Survey, 2022 5-year estimates, tables B25091 and B25070

Year Structure Built



Source: American Community Survey, 2022 5-year estimates, table B25034

